



Specification of the Asset Administration Shell

Part 3a: Data Specification – IEC 61360

SPECIFICATION

IDTA Number: 01003-a-3-0-2

Imprint

Publisher

Industrial Digital Twin Association Lyoner Straße 18 60528 Frankfurt am Main Germany https://www.industrialdigitaltwin.org/

Status

V3.0.2 July 2024

Illustrations

Publik. Agentur für Kommunikation GmbH, designed by Publik. Agentur für Kommunikation GmbH

Contents

1	Pr	reamble	8
	1.1	Editorial Notes	8
	1.2	Scope of This Document	9
	1.3	Normative References	9
	1.4	Structure of the Document	9
	1.5	Working Principles	10
2	Te	erms, Definitions and Abbreviations	11
	2.1	Terms and Definitions	11
	2.2	Abbreviations Used in Document	14
3	In	troduction	16
4	G	eneral	17
	4.1	Introduction	17
	4.2	Concept Descriptions for Properties and Values	17
5	Pr	redefined Data Specification Templates	20
	5.1	Overview	20
6	Pr	redefined Template for IEC61360 Properties, Value Lists, and Values (normative)	21
	6.1	Data Specification IEC61360 Template Specification	21
	6.2	Data Specification IEC61360 Attributes	22
	6.3	Enumeration Data Type IEC61360	24
	6.4	Level Type	28
	6.5	Value List Attributes	29
7	M	apping IEC 61360 Data Types to XSD Data Types	31
8	C	ategory of Concept Descriptions	34
9	Cı	ross-Constraints and Invariants for Predefined Data Specifications (normative)	39
	9.1	General	39
	9.2	Constraints for Data Specification IEC61360	39
1	0	Primitive and Simple Data Types (normative)	41
	10.1	Predefined Simple Data Types	41
	10.2	Basic and Primitive Data Types	41
1	1	Mappings to Data Formats to Share I4.0-Compliant Information (normative)	43
	11.1	General	43
	11.2	2 XML	43
	11.3	3 JSON	43
	11.4	RDF	43
12	2	Summary and Outlook	44

Annex A.	Background Information	45
General		45
Data Eler	ments (Part 1)	45
Examples	S	46
Referenc	sing (Part 1)	48
Annex B.	Backus-Naur-Form	50
Annex C.	Templates for UML Tables	51
General		51
Template	e for Classes	51
Template	e for Enumerations	52
Template	e for Primitives	53
Handling	of Constraints	53
Annex D.	Legend for UML Modelling	54
OMG UM	/IL General	54
UML Nan	ning Rules	58
Notes to	Graphical UML Representation	58
Annex E.	Metamodel Changes	62
General		62
Changes	V3.0 vs. Part 1 V2.0.1	62
Changes	V3.0 vs. Part 1 V3.0RC02	68
Annex F	Bibliography	72

Table of Tables

able 1 IEC61360 Data Specification Template for Properties and Ranges	35
able 2 IEC61360 Data Spec. Template for Other Data Elements, elationships Elements and Capabilities	36
able 3 IEC612360 Data Specification Template for Other Submodel Elements	37
able 4 Other Elements with semanticld	38
able 5 Simple Data Types Used in Metamodel	41
able 6 Primitive DataTypes Used in Metamodel	42
able 7 Changes	66
able 8 New Elements in Metamodel	67
able 9 New, Changed or Removed Constraints	68
able 10 Changes	69
able 11 New Elements in Metamodel	69
able 12 New, Changed or Removed Constraints	71

Table of Figures

Figure 1 Types of Information Exchange via Asset Administration Shells	16
Figure 2 Example Property From ECLASS	17
Figure 3 Example Property Description with Value List from ECLASS	18
Figure 4 Example Value Description from ECLASS	18
Figure 5 Example Value Description from ECLASS Advanced (Editor Modus)	18
Figure 6 Example for Property with Level Type from IEC CDD	19
Figure 7 Overview Relationship Metamodel Part 1 a & Data Specifications IEC 61360	20
Figure 8 Metamodel of Data Specification IEC61360	22
Figure 9 Metamodel of Data Type IEC 61360	24
Figure 10 Metamodel of Level Type	28
Figure 11 Metamodel of Value List	29
Figure 12 Mapping IEC 61360 Data Types to xsd Data Types	33
Figure 13 Categories of Concept Descriptions (non-normative)	34
Figure 14 Metamodel of Data Elements (Part 1)	45
Figure 15 Metamodel of HasSemantics (Part 1)	45
Figure 16 Example Quantitative Property MaxRotationSpeed in AASX Package Explorer	46
Figure 17 Example Property with Enumeration in AASX Package Explorer	47
Figure 18 Example Value Concept Description in AASX Package Explorer	48
Figure 19 Metamodel of Reference (Part 1)	49
Figure 20 Class	54
Figure 21 Inheritance/Generalization	54
Figure 22 Multiplicity	55
Figure 23 Ordered Multiplicity	55
Figure 24 Association	55
Figure 25 Composition (Composite Aggregation)	55
Figure 26 Aggregation	56
Figure 27 Navigable Attribute Notation for Associations	56
Figure 28 Default Value	56
Figure 29 Dependency	56
Figure 30 Abstract Class	56
Figure 31 Package	57
Figure 32 Imported Package	57
Figure 33 Enumeration	57
Figure 34 Data Type	57
Figure 35 Primitive Data Type	57

Figure 36 Note	. 58
Figure 37 Constraint	. 58
Figure 38 Graphical Representations of Composite Aggregation/Composition	. 59
Figure 39 Graphical Representation of Shared Aggregation	. 59
Figure 40 Graphical Representation of Generalization/Inheritance	. 60
Figure 41 Graphical Representation for Enumeration with Inheritance	. 60
Figure 42 Graphical Representation for Experimental Classes	. 60
Figure 43 Graphical Representation for Deprecated Elements	. 60
Figure 44 Graphical Representation of a Template Class	. 61

1 Preamble

1.1 Editorial Notes

The document "Details of the Asset Administration Shell – Part 1 – The exchange of information between partners in the value chain of Industie 4.0, V3.0RC02" was split into several parts. One of them is this document, which represents Part 3a and describes a data specification that is defined to be used with the core model as specified in Part 1. This is also why versioning now starts with V3.0: it is only valid in combination with V3.0 of Part 1.

This document, version 3.0, was produced from June 2022 to November 2022 by the sub working group "Asset Administration Shell" of the joint working group of the Plattform Industrie 4.0 working group "Reference Architectures, Standards and Norms" and the "Open Technology" working group of the Industrial Digital Twin Association (IDTA). It is the first release published by the IDTA.

For a complete history, please refer to Part 1 of the document series " Details of the Asset Administration Shell".

For better readability, the abbreviation "I4.0" is consistently used for "Industrie 4.0" in compound terms. The term "Industrie 4.0" continues to be used when standing on its own.

This specification is versioned using Semantic Versioning 2.0.0 (semver) and follows the semver specification [13].

The key words "MUST", "MUST NOT", "REQUIRED", "SHALL", "SHALL NOT", "SHOULD", "SHOULD NOT", "RECOMMENDED", "NOT RECOMMENDED", "MAY", and "OPTIONAL" in this document are to be interpreted as described in BCP 14 RFC2119 RFC8174¹:

- 1. MUST This word, or the terms "REQUIRED" or "SHALL", mean that the definition is an absolute requirement of the specification.
- 2. MUST NOT This phrase, or the phrase "SHALL NOT", mean that the definition is an absolute prohibition of the specification.
- 3. SHOULD This word, or the adjective "RECOMMENDED", mean that there may exist valid reasons in particular circumstances to ignore a particular item, but the full implications must be understood and carefully weighed before choosing a different course.
- 4. SHOULD NOT This phrase, or the phrase "NOT RECOMMENDED", mean that there may exist valid reasons in particular circumstances when the particular behavior is acceptable or even useful, but the full implications should be understood and the case carefully weighed before implementing any behavior described with this label.
- 5. MAY This word, or the adjective "OPTIONAL", mean that an item is truly optional. One vendor may choose to include the item because a particular marketplace requires it or because the vendor feels that it enhances the product while another vendor may omit the same item. An implementation which does not include a particular option MUST be prepared to interoperate with another implementation which does include the option, though perhaps with reduced functionality. In the same vein, an implementation which does include a particular option MUST be prepared to interoperate with another implementation which does not include the option (except, of course, for the feature the option provides.)

¹¹ https://www.ietf.org/rfc/rfc2119.txt

1.2 Scope of This Document

The Asset Administration Shell (see Part -a1 of the document series) allows to define data specification templates. Data specification templates aim to enable interoperability between the partners that agree on the template. A template defines a set of attributes, with each attribute having a clear semantics. This set of attributes corresponds to a (sub-)schema.

This document specifies data specification templates conformant to IEC 61360. IEC 61360 specifies how to define the semantics of single properties or values. The value range of a property can be defined as a value list – an enumeration -, while each of the (coded) values of the value list are treated as single concepts. They are thus suited to be used as data specifications for concept descriptions.

This document assumes familiarity with the concept and specification of the Asset Administration Shell as defined in Part 1.

The main stakeholders addressed in this document are architects and software developers aiming to implement a digital twin using the Asset Administration Shell in an interoperable way. Additionally, the content can also be used as input for discussions with international standardization organizations and further collaborations.

Please consult the continuously updated reading guide [15] for an overview of documents on the Asset Administration Shell. The reading guide gives advice on which documents should be read depending on the role of the reader.

1.3 Normative References

[AAS-Part1] "The Exchange of information between partners in the value chain of Industrie 4.0", part of document series "Details of the Asset Administration Shell". V3.0. Jan. 2023. Industrial Digital Twin Association.

[IEC61360-1] Standard data element types with associated classification scheme – Part 1: Definitions – Principles and methods. Edition 4.0 2017-07

[[IEC61360-2]] Standard data element types with associated classification scheme for electronic components. Part 2: EXPRESS dictionary schema. Edition 2012.

[ISO 13584-42] ISO 13584-42:2010, Industrial automation systems and integration – Parts library – Part 42: Description methodology: Methodology for structuring part families

1.4 Structure of the Document

All clauses that are normative have "(normative)" as a suffix in the heading of the clause.

Clause 2 provides terms and definitions as well as abbreviations, both for abbreviations used in the document and for abbreviations that may be used for elements of the metamodel defined in this document.

Clause 3 gives a short introduction of Asset Administration Shell types and how this document is related to them.

Clause 4 explains the purpose of the data specification template specified in this document by giving examples of existing data dictionaries.

Clause 5 shows how the data specification template is related to Part 1 and its elements.

Clause 6 is the main normative part of the document. It specifies the data specification templates supporting IEC 61360.

Clause 7 explains how data types of IEC 61360 are mapped to data types of values as introduced in Part 1.

Clause 8 introduces categories for concept descriptions and how they are used in combination with the data specification template IEC61360. The constraints as defined in Clause 9 also mainly refer to the rules on how these categories should be applied.

Note: since categories are deprecated since V3.0, Clause 8 can also be skipped.

Clause 10 specifies the data types used in the data specification.

Clause 11 provides information on the exchange of information compliant to this specification in existing data formats like XML, AutomationML, OPC UA information models, JSON or RDF.

Finally, Clause 12 summarizes the content and gives an outlook on future work.

The Annex contains additional background information on the Asset Administration Shell (Annex A). It also provides information about UML (Annex D) and the tables used to specify UML classes as used in this specification (Annex C). Annex B introduces the Backus-Naur-Form used in the document series.

Metamodel changes compared to previous versions are described in Annex E.

The bibliography can be found in 0.

1.5 Working Principles

The work is based on the following principle: keep it simple but do not simplify if it affects interoperability.

The partners represented in the Industrial Digital Twin Association (IDTA), as well as in the Plattform Industrie 4.0 and associations such as ZVEI, VDMA, VDI/ VDE and Bitkom, ensure that there is broad sectoral coverage of process, hybrid, and factory automation and in terms of integrating information technology (IT) and operational technology (OT).

Design alternatives were intensively discussed within the working group. An extensive feedback process of this document series is additionally performed within the working groups of Plattform Industrie 4.0 and IDTA.

Guiding principle for the specification was to provide detailed information, which can be easily implemented also by small and medium-sized enterprises.

2 Terms, Definitions and Abbreviations

2.1 Terms and Definitions

Please note:

the definitions of terms are only valid in a certain context. This glossary applies only within the context of this document. For a more extensive list, please refer to Part 1 of the document series.

If available, definitions were taken from IEC 63278-1 DRAFT, July 2022, and from IEC 61360.

application

software functional element specific to the solution of a problem in industrial-process measurement and control

Note 1 to entry: an application can be distributed among resources and may communicate with other applications.

→ [SOURCE: IEC TR 62390:2005-01, 3.1.2]

attribute

data element of a property, a relation, or a class in information technology

→ [SOURCE: ISO/IEC Guide 77-2, ISO/IEC 27460, IEC 61360]

Asset Administration Shell (AAS)

standardized digital representation of an asset

Note 1 to entry: Asset Administration Shell and Administration Shell are used synonymously.

→ [SOURCE: IEC 63278-1, note added]

class

description of a set of objects that share the same *attributes*, *operations*, methods, relationships, and semantics

→ [SOURCE: IEC TR 62390:2005-01, 3.1.4]

concept

unit of knowledge created by a unique combination of characteristics

→ [SOURCE: EC 63278-1; IEC 61360-1:2016, 3.1.8; ISO 22274:2013, 3.7]

enumeration

list of named constants called enumerators, each numerator name in the enumeration being unambiguous

→ [SOURCE:IEC 61360-1_2017]

identifier (ID)

identity information that unambiguously distinguishes one entity from another one in a given domain

Note 1 to entry: there are specific identifiers, e.g. UUID Universal unique identifier, IEC 15418 (GS1).

→ [SOURCE: Glossary Industrie 4.0]

minimum value

lower bound of a range of values in which the said value is meaningful

EXAMPLE 1: lowest value specified of a quantity, established for a specified set of operating conditions at which a component, device, equipment, or system can operate and perform according to specified requirements. Note 1 to entry: additional information about the nature of the value can be obtained from the definition of the *Property* information object to which the value belongs.

→ [SOURCE:IEC 61360-1 2017]

maximum value

upper bound of a range of values in which the said value is meaningful

EXAMPLE 1: highest value specified of a quantity, established for a specified set of operating conditions at which a component, device, equipment, or system can operate and perform according to specified requirements. Note 1 to entry: additional information about the nature of the value can be obtained from the definition of the *Property* information object to which the value belongs.

→ [SOURCE:IEC 61360-1 2017]

nominal value

value of a quantity used to designate or identify an item with its value, and not necessarily corresponding to the real value of the property

Note 1 to entry: additional information about the nature of the value can be obtained from the definition of the *Property* information object to which the value belongs.

→ [SOURCE:IEC 61360-1_2017]

non-quantitative property

property that identifies or describes an object by means of codes, abbreviations, names, references or descriptions

EXAMPLE 1: typical information content of non-quantitative properties is items such as codes, abbreviations, names, references, or descriptions.

→ [SOURCE: IEC 61360-2:201 7- based on IEC 61360-2:2012, 3.28, modified - "data element type" is replaced by "property" in the term and definition.]

property

defined characteristic suitable for the description and differentiation of products or components

Note 1 to entry: the concept of type and instance applies to properties.

Note 2 to entry: this definition applies to properties as described in IEC 61360/ ISO 13584-42.

Note 3 to entry: the property types are defined in dictionaries (like IEC component data dictionary or ECLASS),

they do not have a value. The property type is also called data element type in some standards.

Note 4 to entry: the property instances have a value and are provided by the manufacturers. A property instance is also called property-value pair in certain standards.

Note 5 to entry: properties include nominal value, actual value, runtime variables, measurement values, etc.

Note 6 to entry: a property describes one characteristic of a given object.

Note 7 to entry: a property can have attributes such as code, version, and revision.

Note 8 to entry: the specification of a property can include predefined choices of values.

SOURCE: according to ISO/IEC Guide 77-2] as well as [SOURCE: according Glossary Industrie 4.0]

qualifier

well-defined element associated with a *property* instance or *submodel element*, restricting the value statement to a certain period of time or use case

Note 1 to entry: qualifier can have associated values.

→ [SOURCE: according to IEC 62569-1]

quantitative property

property with a numerical value representing a physical quantity, a quantity of information or a count of objects

→ [SOURCE: IEC 61360-1_2017 – based on IEC 61360-2:2012, 3.40, modified – "data element type" is replaced by "property"]

Submodel

container of SubmodelElements defining a hierarchical structure consisting of SubmodelElements

→ [SOURCE: IEC 63278-1]

SubmodelElement

elements in a Submodel

→ [SOURCE: IEC 63278-1]

2.2 Abbreviations Used in Document

AAS Asset Administration Shell AASX Package file format for the Asset Administration Shell AML AutomationNIL API Application Programming Interface BITKOM Bundesverband Informationswirtschaft, Telekommunikation und neue Medien e. V. BLOB Binary Large Object CDD Common Data Dictionary GUID Globally unique identifier I4.0 Industrie 4.0 ID Identifier IDTA Industrial Digital Twin Association IEC International Electrotechnical Commission IRDI International Registration Data Identifier IRI International Organization for Standardization JSON JavaScript Object Notation MIME Multipurpose Internet Mail Extensions OPC Open Packaging Conventions (ECMA-376, ISO/IEC 29500-2) OPCF OPC Foundation OPC Unified Architecture PDF Portable Document Format RAMI4.0 Reference Architecture Model Industrie 4.0 RDF Resource Description Framework REST Representational State Transfer RFC Request for Comment SOA Service Oriented Architecture UML Unifierd Modelling Language URI Uniform Resource Identifier URL Unif	Abbreviation	Description
AML AutomationML API Application Programming Interface BITKOM Bundesverband Informationswirtschaft, Telekommunikation und neue Medien e. V. BLOB Binary Large Object CDD Common Data Dictionary GUID Globally unique identifier I4.0 Industrie 4.0 ID Identifier IDTA Industrial Digital Twin Association IEC International Electrotechnical Commission IRDI International Registration Data Identifier IRI International Organization for Standardization JSON JavaScript Object Notation MIME Multipurpose Internet Mail Extensions OPC Open Packaging Conventions (ECMA-376, ISO/IEC 29500-2) OPCF OPC Foundation OPC UA OPC Unified Architecture PDF Portable Document Format RAMI4.0 Reference Architecture Model Industrie 4.0 REST Representational State Transfer RFC Request for Comment SOA Service Oriented Architecture UML Unified Modelling Language URI Uniform Resource Identifier URL Uniform Resource Identifier URL Uniform Resource Identifier UTC Universal Time Coordinated VDE Verband der Elektrotechnik, Elektronik und Informationstechnik e.V. VDI Verein Deutscher Ingenieure e.V. VDIA Verband Deutscher Ingenieure e.V. VDIA Verband Deutscher Maschinen- und Anlagenbau e.V. W3C World Wide Web Consortium XML extensible Markup Language	AAS	Asset Administration Shell
APII Application Programming Interface BITKOM Bundesverband Informationswirtschaft, Telekommunikation und neue Medien e. V. BLOB Binary Large Object CDD Common Data Dictionary GUID Globally unique identifier I4.0 Industrie 4.0 ID Identifier IDTA Industrial Digital Twin Association IEC International Electrotechnical Commission IRDI International Registration Data Identifier IRI International Organization for Standardization JSON JavaScript Object Notation MIME Multipurpose Internet Mail Extensions OPC Open Packaging Conventions (ECMA-376, ISO/IEC 29500-2) OPCF OPC Foundation OPC UA OPC Unified Architecture PDF Portable Document Format RAMI4.0 Reference Architecture Model Industrie 4.0 RDF Resource Description Framework REST Representational State Transfer RFC Request for Comment SOA Service Oriented Architecture UML Unified Modelling Language URI Uniform Resource Identifier URL Uniform Resource Locator URN Uniform Resource Identifier UTC Universal Time Coordinated VDE Verband der Elektrotechnik, Elektronik und Informationstechnik e.V. VDI Verein Deutscher Ingenieure e.V. VDIMA Verband Deutscher Maschinen- und Anlagenbau e.V. W3C World Wide Web Consortium XML extensible Markup Language	AASX	Package file format for the Asset Administration Shell
BITKOM Bundesverband Informationswirtschaft, Telekommunikation und neue Medien e. V. BLOB Binary Large Object CDD Common Data Dictionary GUID Globally unique identifier Id-0 Industrie 4.0 ID Identifier IDTA Industrial Digital Twin Association IEC International Electrotechnical Commission IRDI International Registration Data Identifier IRI International Organization For Standardization JSON JavaScript Object Notation MIME Multipurpose Internet Mail Extensions OPC Open Packaging Conventions (ECMA-376, ISO/IEC 29500-2) OPCF OPCF OPC Foundation OPC UA OPC Unified Architecture PDF Portable Document Format RAMI4.0 Reference Architecture Model Industrie 4.0 RDF Resource Description Framework REST Representational State Transfer RFC Request for Comment SOA Service Oriented Architecture UML Unified Modelling Language URI Uniform Resource Identifier URL Uniform Resource Locator URN Uniform Resource Name UTC Universal Time Coordinated VDE Verband der Elektrotechnik, Elektronik und Informationstechnik e.V. VDI Verein Deutscher Ingenieure e.V. VDI Verein Deutscher Ingenieure e.V. VDI Verein Deutscher Ingenieure e.V. VDI World Wide Web Consortium XML extensible Markup Language	AML	AutomationML
BITROM V. BLOB Binary Large Object CDD Common Data Dictionary GUID Globally unique identifier Id.0 Industrie 4.0 ID Identifier IDTA Industrial Digital Twin Association IEC International Electrotechnical Commission IRDI International Registration Data Identifier IRI International Registration Data Identifier IRI International Organization for Standardization JSON JavaScript Object Notation MIME Multipurpose Internet Mail Extensions OPC Open Packaging Conventions (ECMA-376, ISO/IEC 29500-2) OPCF OPC Foundation OPC Unified Architecture PDF Portable Document Format RAMIA.0 Reference Architecture Model Industrie 4.0 RDF Resource Description Framework REST Representational State Transfer RFC Request for Comment SOA Service Oriented Architecture UML Unified Modelling Language URI Uniform Resource Identifier URL Uniform Resource Identifier URL Uniform Resource Locator URN Uniform Resource Name UTC Universal Time Coordinated VDE Verband der Elektrotechnik, Elektronik und Informationstechnik e.V. VDI Verein Deutscher Ingenieure e.V. VDAMA Verband Deutscher Maschinen- und Anlagenbau e.V. W3C World Wide Web Consortium XML extensible Markup Language	API	Application Programming Interface
CDD Common Data Dictionary GUID Globally unique identifier I4.0 Industrie 4.0 ID Identifier IDTA Industrial Digital Twin Association IEC International Electrotechnical Commission IRDI International Registration Data Identifier IRI International Registration Data Identifier IRI International Organization for Standardization JSON JavaScript Object Notation MIME Multipurpose Internet Mail Extensions OPC Open Packaging Conventions (ECMA-376, ISO/IEC 29500-2) OPCF OPC Foundation OPC UA OPC Unified Architecture PDF Portable Document Format RAMI4.0 Reference Architecture Model Industrie 4.0 RDF Resource Description Framework REST Representational State Transfer RFC Request for Comment SOA Service Oriented Architecture UML Unified Modelling Language URI Uniform Resource Identifier URL Uniform Resource Name UTC Universal Time Coordinated VDE Verband der Elektrotechnik, Elektronik und Informationstechnik e.V. VDI Verein Deutscher Ingenieure e.V. VDMA Verband Deutscher Maschinen- und Anlagenbau e.V. W3C World Wide Web Consortium XML extensible Markup Language	BITKOM	
GUID Globally unique identifier I4.0 Industrie 4.0 ID Identifier IDTA Identifier IDTA Industrial Digital Twin Association IEC International Electrotechnical Commission IRDI International Registration Data Identifier IRI International Registration Data Identifier ISO International Organization for Standardization JSON JavaScript Object Notation MIME Multipurpose Internet Mall Extensions OPC Open Packaging Conventions (ECMA-376, ISO/IEC 29500-2) OPCF OPC Foundation OPC Unified Architecture PDF Portable Document Format RAMI4.0 Reference Architecture Model Industrie 4.0 RDF Resource Description Framework REST Representational State Transfer RFC Request for Comment SOA Service Oriented Architecture UML Unified Modelling Language URI Uniform Resource Identifier URL Uniform Resource Locator URN Uniform Resource Name UTC Universal Time Coordinated VDE Verband der Elektrotechnik, Elektronik und Informationstechnik e.V. VDI Verein Deutscher Ingenieure e.V. VDMA Verband Deutscher Maschinen- und Anlagenbau e.V. W3C World Wide Web Consortium XML extensible Markup Language	BLOB	Binary Large Object
Industrie 4.0 ID Identifier IDTA Industrial Digital Twin Association IEC International Electrotechnical Commission IRDI International Registration Data Identifier IRI International Organization for Standardization JSON JavaScript Object Notation MIME Multipurpose Internet Mail Extensions OPC Open Packaging Conventions (ECMA-376, ISO/IEC 29500-2) OPCF OPC Foundation OPC UA OPC Unified Architecture PDF Portable Document Format RAMI4.0 Reference Architecture Model Industrie 4.0 REST Representational State Transfer RFC Request for Comment SOA Service Oriented Architecture UML Unified Modelling Language URI Uniform Resource Identifier URL Uniform Resource Locator URN Uniform Resource Name UTC Universal Time Coordinated VDE Verband der Elektrotechnik, Elektronik und Informationstechnik e.V. VDI Verein Deutscher Ingenieure e.V. VDMA Verband Deutscher Maschinen- und Anlagenbau e.V. W3C World Wide Web Consortium XML extensible Markup Language	CDD	Common Data Dictionary
ID Identifier IDTA Industrial Digital Twin Association IEC International Electrotechnical Commission IRDI International Registration Data Identifier IRI International Organization For Standardization JSON JavaScript Object Notation MIME Multipurpose Internet Mail Extensions OPC Open Packaging Conventions (ECMA-376, ISO/IEC 29500-2) OPCF OPC Foundation OPC UA OPC Unified Architecture PDF Portable Document Format RAMI4.0 Reference Architecture Model Industrie 4.0 RDF Resource Description Framework REST Representational State Transfer RFC Request for Comment SOA Service Oriented Architecture UML Unified Modelling Language URI Uniform Resource Identifier URL Uniform Resource Name UTC Universal Time Coordinated VDE Verband der Elektrotechnik, Elektronik und Informationstechnik e.V. VDI Verein Deutscher Ingenieure e.V. VDIA World Wide Web Consortium XML extensible Markup Language	GUID	Globally unique identifier
IDTA Industrial Digital Twin Association IEC International Electrotechnical Commission IRDI International Registration Data Identifier IRI International Organization For Standardization JSON JavaScript Object Notation MIME Multipurpose Internet Mail Extensions OPC Open Packaging Conventions (ECMA-376, ISO/IEC 29500-2) OPCF OPC Foundation OPC UA OPC Unified Architecture PDF Portable Document Format RAMI4.0 Reference Architecture Model Industrie 4.0 RDF Resource Description Framework REST Representational State Transfer RFC Request for Comment SOA Service Oriented Architecture UML Unified Modelling Language URI Uniform Resource Identifier URL Uniform Resource Name UTC Universal Time Coordinated VDE Verband der Elektrotechnik, Elektronik und Informationstechnik e.V. VDI Verein Deutscher Ingenieure e.V. VDMA Verband Deutscher Maschinen- und Anlagenbau e.V. W3C World Wide Web Consortium XML extensible Markup Language	14.0	Industrie 4.0
IRDI International Electrotechnical Commission IRDI International Registration Data Identifier IRI International Organization for Standardization JSON JavaScript Object Notation MIME Multipurpose Internet Mail Extensions OPC Open Packaging Conventions (ECMA-376, ISO/IEC 29500-2) OPCF OPC Foundation OPC UA OPC Unified Architecture PDF Portable Document Format RAMI4.0 Reference Architecture Model Industrie 4.0 RDF Resource Description Framework REST Representational State Transfer RFC Request for Comment SOA Service Oriented Architecture UML Unified Modelling Language URI Uniform Resource Identifier URL Uniform Resource Name UTC Universal Time Coordinated VDE Verband der Elektrotechnik, Elektronik und Informationstechnik e.V. VDI Verein Deutscher Maschinen- und Anlagenbau e.V. W3C World Wide Web Consortium XML eXtensible Markup Language	ID	Identifier
IRDI International Registration Data Identifier IRI International Organization for Standardization JSON JavaScript Object Notation MIME Multipurpose Internet Mail Extensions OPC Open Packaging Conventions (ECMA-376, ISO/IEC 29500-2) OPCF OPC Foundation OPC UA OPC Unified Architecture PDF Portable Document Format RAMI4.0 Reference Architecture Model Industrie 4.0 RDF Resource Description Framework REST Representational State Transfer RFC Request for Comment SOA Service Oriented Architecture UML Uniform Resource Identifier URL Uniform Resource Identifier URL Uniform Resource Name UTC Universal Time Coordinated VPDE Verband der Elektrotechnik, Elektronik und Informationstechnik e.V. VDI Verein Deutscher Maschinen- und Anlagenbau e.V. W3C World Wide Web Consortium XML extensible Markup Language	IDTA	Industrial Digital Twin Association
IRI Internationalized Resource Identifier ISO International Organization for Standardization JSON JavaScript Object Notation MIME Multipurpose Internet Mail Extensions OPC Open Packaging Conventions (ECMA-376, ISO/IEC 29500-2) OPCF OPC Foundation OPC UA OPC Unified Architecture PDF Portable Document Format RAMI4.0 Reference Architecture Model Industrie 4.0 RDF Resource Description Framework REST Representational State Transfer RFC Request for Comment SOA Service Oriented Architecture UML Unified Modelling Language URI Uniform Resource Identifier URL Uniform Resource Locator URN Uniform Resource Name UTC Universal Time Coordinated VDE Verband der Elektrotechnik, Elektronik und Informationstechnik e.V. VDI Verein Deutscher Ingenieure e.V. VDMA Verband Deutscher Maschinen- und Anlagenbau e.V. W3C World Wide Web Consortium XML extensible Markup Language	IEC	International Electrotechnical Commission
International Organization for Standardization JSON JavaScript Object Notation MIME Multipurpose Internet Mail Extensions OPC Open Packaging Conventions (ECMA-376, ISO/IEC 29500-2) OPCF OPC Foundation OPC UA OPC Unified Architecture PDF Portable Document Format RAMI4.0 Reference Architecture Model Industrie 4.0 RDF Resource Description Framework REST Representational State Transfer RFC Request for Comment SOA Service Oriented Architecture UML Unified Modelling Language URI Uniform Resource Identifier URL Uniform Resource Locator URN Uniform Resource Name UTC Universal Time Coordinated VDE Verband der Elektrotechnik, Elektronik und Informationstechnik e.V. VDI Verein Deutscher Ingenieure e.V. W3C World Wide Web Consortium XML extensible Markup Language	IRDI	International Registration Data Identifier
JSON JavaScript Object Notation MIME Multipurpose Internet Mail Extensions OPC Open Packaging Conventions (ECMA-376, ISO/IEC 29500-2) OPCF OPC Foundation OPC UA OPC Unified Architecture PDF Portable Document Format RAMI4.0 Reference Architecture Model Industrie 4.0 RDF Resource Description Framework REST Representational State Transfer RFC Request for Comment SOA Service Oriented Architecture UML Unified Modelling Language URI Uniform Resource Identifier URL Uniform Resource Locator URN Uniform Resource Name UTC Universal Time Coordinated VDE Verband der Elektrotechnik, Elektronik und Informationstechnik e.V. VDI Verein Deutscher Ingenieure e.V. W3C World Wide Web Consortium XML eXtensible Markup Language	IRI	Internationalized Resource Identifier
MIME Multipurpose Internet Mail Extensions OPC Open Packaging Conventions (ECMA-376, ISO/IEC 29500-2) OPCF OPC Foundation OPC UA OPC Unified Architecture PDF Portable Document Format RAMI4.0 Reference Architecture Model Industrie 4.0 RDF Resource Description Framework REST Representational State Transfer RFC Request for Comment SOA Service Oriented Architecture UML Unified Modelling Language URI Uniform Resource Identifier URL Uniform Resource Name UTC Universal Time Coordinated VDE Verband der Elektrotechnik, Elektronik und Informationstechnik e.V. VDI Verein Deutscher Ingenieure e.V. VDMA Verband Deutscher Maschinen- und Anlagenbau e.V. W3C World Wide Web Consortium XML eXtensible Markup Language	ISO	International Organization for Standardization
OPC Open Packaging Conventions (ECMA-376, ISO/IEC 29500-2) OPCF OPC Foundation OPC UA OPC Unified Architecture PDF Portable Document Format RAMI4.0 Reference Architecture Model Industrie 4.0 RDF Resource Description Framework REST Representational State Transfer RFC Request for Comment SOA Service Oriented Architecture UML Unified Modelling Language URI Uniform Resource Identifier URL Uniform Resource Locator URN Uniform Resource Name UTC Universal Time Coordinated VDE Verband der Elektrotechnik, Elektronik und Informationstechnik e.V. VDI Verein Deutscher Ingenieure e.V. VDMA Verband Deutscher Maschinen- und Anlagenbau e.V. W3C World Wide Web Consortium XML eXtensible Markup Language	JSON	JavaScript Object Notation
OPCF OPC Foundation OPC UA OPC Unified Architecture PDF Portable Document Format RAMI4.0 Reference Architecture Model Industrie 4.0 RDF Resource Description Framework REST Representational State Transfer RFC Request for Comment SOA Service Oriented Architecture UML Unified Modelling Language URI Uniform Resource Identifier URL Uniform Resource Locator URN Uniform Resource Name UTC Universal Time Coordinated VDE Verband der Elektrotechnik, Elektronik und Informationstechnik e.V. VDI Verein Deutscher Ingenieure e.V. VDMA Verband Deutscher Maschinen- und Anlagenbau e.V. W3C World Wide Web Consortium XML extensible Markup Language	MIME	Multipurpose Internet Mail Extensions
OPC UA OPC Unified Architecture PDF Portable Document Format RAMI4.0 Reference Architecture Model Industrie 4.0 RDF Resource Description Framework REST Representational State Transfer RFC Request for Comment SOA Service Oriented Architecture UML Unified Modelling Language URI Uniform Resource Identifier URL Uniform Resource Locator URN Uniform Resource Name UTC Universal Time Coordinated VDE Verband der Elektrotechnik, Elektronik und Informationstechnik e.V. VDI Verein Deutscher Ingenieure e.V. VDMA Verband Deutscher Maschinen- und Anlagenbau e.V. W3C World Wide Web Consortium XML eXtensible Markup Language	OPC	Open Packaging Conventions (ECMA-376, ISO/IEC 29500-2)
PDF Portable Document Format RAMI4.0 Reference Architecture Model Industrie 4.0 RDF Resource Description Framework REST Representational State Transfer RFC Request for Comment SOA Service Oriented Architecture UML Unified Modelling Language URI Uniform Resource Identifier URL Uniform Resource Name UTC Universal Time Coordinated VDE Verband der Elektrotechnik, Elektronik und Informationstechnik e.V. VDI Verein Deutscher Maschinen- und Anlagenbau e.V. W3C World Wide Web Consortium XML eXtensible Markup Language	OPCF	OPC Foundation
RAMI4.0 Reference Architecture Model Industrie 4.0 RDF Resource Description Framework REST Representational State Transfer RFC Request for Comment SOA Service Oriented Architecture UML Unified Modelling Language URI Uniform Resource Identifier URL Uniform Resource Locator URN Uniform Resource Name UTC Universal Time Coordinated VDE Verband der Elektrotechnik, Elektronik und Informationstechnik e.V. VDI Verein Deutscher Ingenieure e.V. VDMA Verband Deutscher Maschinen- und Anlagenbau e.V. W3C World Wide Web Consortium XML eXtensible Markup Language	OPC UA	OPC Unified Architecture
REST Representational State Transfer RFC Request for Comment SOA Service Oriented Architecture UML Unified Modelling Language URI Uniform Resource Identifier URL Uniform Resource Locator URN Uniform Resource Name UTC Universal Time Coordinated VDE Verband der Elektrotechnik, Elektronik und Informationstechnik e.V. VDI Verein Deutscher Ingenieure e.V. VDMA Verband Deutscher Maschinen- und Anlagenbau e.V. W3C World Wide Web Consortium EKECT Requests for Comment EXTENSIVE Requests for Comment E	PDF	Portable Document Format
REST Representational State Transfer RFC Request for Comment SOA Service Oriented Architecture UML Unified Modelling Language URI Uniform Resource Identifier URL Uniform Resource Locator URN Uniform Resource Name UTC Universal Time Coordinated VDE Verband der Elektrotechnik, Elektronik und Informationstechnik e.V. VDI Verein Deutscher Ingenieure e.V. VDMA Verband Deutscher Maschinen- und Anlagenbau e.V. W3C World Wide Web Consortium XML eXtensible Markup Language	RAMI4.0	Reference Architecture Model Industrie 4.0
RFC Request for Comment SOA Service Oriented Architecture UML Unified Modelling Language URI Uniform Resource Identifier URL Uniform Resource Locator URN Uniform Resource Name UTC Universal Time Coordinated VDE Verband der Elektrotechnik, Elektronik und Informationstechnik e.V. VDI Verein Deutscher Ingenieure e.V. VDMA Verband Deutscher Maschinen- und Anlagenbau e.V. W3C World Wide Web Consortium XML eXtensible Markup Language	RDF	Resource Description Framework
SOA Service Oriented Architecture UML Unified Modelling Language URI Uniform Resource Identifier URL Uniform Resource Locator URN Uniform Resource Name UTC Universal Time Coordinated VDE Verband der Elektrotechnik, Elektronik und Informationstechnik e.V. VDI Verein Deutscher Ingenieure e.V. VDMA Verband Deutscher Maschinen- und Anlagenbau e.V. W3C World Wide Web Consortium XML eXtensible Markup Language	REST	Representational State Transfer
UML Unified Modelling Language URI Uniform Resource Identifier URL Uniform Resource Locator URN Uniform Resource Name UTC Universal Time Coordinated VDE Verband der Elektrotechnik, Elektronik und Informationstechnik e.V. VDI Verein Deutscher Ingenieure e.V. VDMA Verband Deutscher Maschinen- und Anlagenbau e.V. W3C World Wide Web Consortium XML eXtensible Markup Language	RFC	Request for Comment
URI Uniform Resource Identifier URL Uniform Resource Locator URN Uniform Resource Name UTC Universal Time Coordinated VDE Verband der Elektrotechnik, Elektronik und Informationstechnik e.V. VDI Verein Deutscher Ingenieure e.V. VDMA Verband Deutscher Maschinen- und Anlagenbau e.V. W3C World Wide Web Consortium XML eXtensible Markup Language	SOA	Service Oriented Architecture
URN Uniform Resource Locator URN Uniform Resource Name UTC Universal Time Coordinated VDE Verband der Elektrotechnik, Elektronik und Informationstechnik e.V. VDI Verein Deutscher Ingenieure e.V. VDMA Verband Deutscher Maschinen- und Anlagenbau e.V. W3C World Wide Web Consortium XML eXtensible Markup Language	UML	Unified Modelling Language
URN Uniform Resource Name UTC Universal Time Coordinated VDE Verband der Elektrotechnik, Elektronik und Informationstechnik e.V. VDI Verein Deutscher Ingenieure e.V. VDMA Verband Deutscher Maschinen- und Anlagenbau e.V. W3C World Wide Web Consortium XML eXtensible Markup Language	URI	Uniform Resource Identifier
UTC Universal Time Coordinated VDE Verband der Elektrotechnik, Elektronik und Informationstechnik e.V. VDI Verein Deutscher Ingenieure e.V. VDMA Verband Deutscher Maschinen- und Anlagenbau e.V. W3C World Wide Web Consortium XML eXtensible Markup Language	URL	Uniform Resource Locator
VDE Verband der Elektrotechnik, Elektronik und Informationstechnik e.V. VDI Verein Deutscher Ingenieure e.V. VDMA Verband Deutscher Maschinen- und Anlagenbau e.V. W3C World Wide Web Consortium XML eXtensible Markup Language	URN	Uniform Resource Name
VDI Verein Deutscher Ingenieure e.V. VDMA Verband Deutscher Maschinen- und Anlagenbau e.V. W3C World Wide Web Consortium XML eXtensible Markup Language	UTC	Universal Time Coordinated
VDMA Verband Deutscher Maschinen- und Anlagenbau e.V. W3C World Wide Web Consortium XML eXtensible Markup Language	VDE	Verband der Elektrotechnik, Elektronik und Informationstechnik e.V.
W3C World Wide Web Consortium XML eXtensible Markup Language	VDI	Verein Deutscher Ingenieure e.V.
XML eXtensible Markup Language	VDMA	Verband Deutscher Maschinen- und Anlagenbau e.V.
. 5 5	W3C	World Wide Web Consortium
7ID archive file formet that augments lecoless data accession	XML	eXtensible Markup Language
archive the format that supports lossiess data compression	ZIP	archive file format that supports lossless data compression

Abbreviation	Description
ZVEI	Zentralverband Elektrotechnik- und Elektronikindustrie e. V.

3 Introduction

This document is part of the series "Specification of the Asset Administration Shell" that provide the specifications for interoperable usage of the Asset Administration Shell.

This part of the series extends Part 1 and defines a technology-neutral specification of a data specification template, enabling the description of concept descriptions conformant to IEC 61360 in UML. This UML meta model serves as the basis for deriving several different formats for exchanging Asset Administration Shells, e.g. for XML, JSON, RDF as described in Part 1 of the document series (IDTA-01001). Data Specification Templates are implemented using the embedded data specification approach. This means, that the implementation is part of the overall schemas as defined for IDTA-01001.

Figure 1 shows the different ways of exchanging information via Asset Administration Shells. This part of the "Specification of the Asset Administration Shell" series is the basis for all of these types of information exchange.

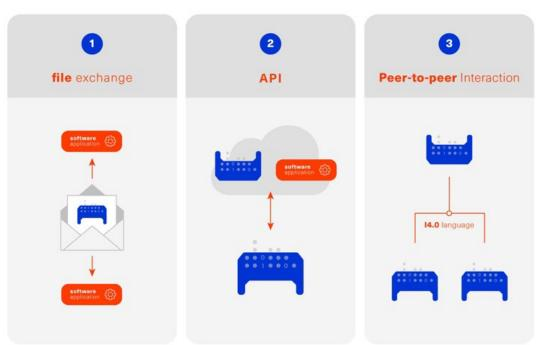


Figure 1 Types of Information Exchange via Asset Administration Shells

File exchange (1) is described in Part 5 of this document series.

The API (2) is specified in Part 2 of the document series "Details of the Asset Administration Shell" [14]. It also includes access to concept descriptions using the data specifications as specified in this document.

The I4.0 language (3) is based on the information metamodel specified in Part 1 and 3 [23].

Part 3 is not a single document. Instead, it is an own series of documents, each featuring a specific use case that is supported by the specified data specification templates.

4 General

4.1 Introduction

IEC 61360 is a standard that describes how to define the semantics of properties in a data dictionary. The known data dictionaries ECLASS and IEC CDD are based on this standard. The data specification templates specified in this document make it possible to directly use concept descriptions as standardized in these data dictionaries. Additionally, concept descriptions, which do not (yet) exist in these data dictionaries, can be defined using the same schema.

Concept descriptions, whether defined externally in existing data dictionaries or internally as part of the Asset Administration Shell environment, are the foundation for defining submodel templates [24] [16].

IEC 61360-1:2017 is largely compliant to IEC 61360-2:2012 and ISO 3584-42:2010.

Note: for details on how to use the data specifications and for further explanations, please refer directly to IEC 61360.

The following subclauses show some examples from these existing data dictionaries to ease understanding of the data specification templates.

4.2 Concept Descriptions for Properties and Values

The data specification template IEC 61360 introduces additional attributes to define the semantics – i.e. a concept description – of a property or a value based on IEC 61360.

IEC 61360 requests to use IRDIs for the identification of a concept. The Asset Administration Shell allows to use other identifiers besides IRDI. The IRDI, the unique identifier of an IEC 61360 property or value, maps to ConceptDescription/id.

Figure 2 to Figure 5 show examples from ECLASS

Figure 3 shows a property with enumeration type. One of the values in this enumeration is shown in

Figure 4, each value has its own unique ID. The unique identifier of a value (

Figure 4) is also used for Property/valueld.

Figure 6 Example for Property with Level Type from IEC CDD shows an example from IEC CDD for a concept description of a *Property* with usage of Level Type (in this example level type MIN, MAX and NOM, see data type). This is a short form of defining a collection of three properties with the same data type and semantics except for the level.

Preferred name	Max. rotation speed
IRDI	0173-1#02-BAA120#008
Definition	Greatest permissible rotation speed with which the motor or feeding unit may be operated
Short name of unit	<u>1/min</u>
Quantity	<u>frequency</u>
Type of Property	Non-dependent
Valency type	Multivalent
Definition class	ECLASS (0173-1#01-RAA001#001)
Property data type	Integer (measure)
Class type code	F03 - frequency, rotational frequency
Allow negative values	false
Property Original Identifier	BAA120001

Figure 2 Example Property From ECLASS

Property	02-BAE122 Cooling type	
short name	-	
Format	STRING	
Definition:	Summary of various types of cooling, for use as search criteria that limit a selection	
Values:		
0173-1#07-BAB649#001 - Air-air heat exchanger		
0173-1#07-BAB650#001 - Air-water heat exchanger		
0173-1#07-BAB592#001 - alien		
0173-1#07-BAB611#001 - closed, external air-cooling		
0173-1#07-BAB610#001 - closed, internal air-cooling		
0173-1#07-BAB591#003 - free cooling		
0173-1#07-BAB702#003 - Heat exchanger against other	er cooling medium	
0173-1#07-BAB657#003 - open circuit, external cooling		
0173-1#07-BAB656#003 - open circuit, internal cooling		
0173-1#07-BAB535#003 - other form of cooling with primary air coolant 0173-1#07-BAB536#003 - other primary non-air coolant 0173-1#07-BAB674#003 - self		

Figure 3 Example Property Description with Value List from ECLASS

Value	0173-1#07-BAB657#003
Classification	open circuit, external cooling
short name	
Definition:	

Figure 4 Example Value Description from ECLASS

Change Text	Delete ECopy
General Admin Attribute	CR History Release
Value	BAB657
IRDI	0173-1#07-BAB657#003
eCl@ss v5 ID	BAB657001
Preferred Name	open circuit, external cooling
Short Name	
Definition	
Source of Definition	
Note to Definition	
Data Type	String
Value specification	Coded values
Exception	No

Figure 5 Example Value Description from ECLASS Advanced (Editor Modus)

Code:	0112/2///61360_4#AAE022
Version:	001
Revision:	05
IRDI:	0112/2///61360_4#AAE022#001
Preferred name:	outside diameter
Synonymous name:	
Symbol:	d _{out}
Synonymous symbol:	
Short name:	d_out
Definition:	value as specified by level (milNomax) of the outside diameter of a component with a body of circular cross-section
Note:	
Remark:	
Primary unit:	m
Alternative units:	
Level:	miNoMax
Data type:	LEVEL(MIN,MAX,NOM) OF REAL_MEASURE_TYPE
Format:	NR33.3ES2
Property constraint:	
Definition source:	
Value source:	
Property data element type:	NON_DEPENDENT_P_DET
Drawing:	
Formula:	
Value list code:	
Value list:	
DET class:	T03
Applicable classes:	0112/2///61360_4#AAA001 - component
Definition class:	0112/2///61360_4#AAA001
Code for unit:	0112/2///62720#UAA726 - metre
Codes for alternative units:	
Code for unit list:	

Figure 6 Example for Property with Level Type from IEC CDD

5 Predefined Data Specification Templates

5.1 Overview

A data specification template specifies which additional attributes shall be added to an element instance that are not part of the meta model. Typically, data specification templates have a specific scope. For example, templates for concept descriptions differ from templates for operations, etc. More than one data specification template can be defined and used for an element instance. Which templates are used for an element instance is defined via *HasDataSpecification*.

There is one data specification template supporting IEC 61360 [IEC61360-1]:

- DataSpecificationlec61360: defining concept descriptions for both properties and coded values.

Figure 7 Overview Relationship Metamodel Part 1 a & Data Specifications IEC 61360 gives an overview of the data specification template and how it is used in combination with the information model as defined in Part 1 of the document series, namely *DataSpecification*, *DataSpecificationContent*, and *ConceptDescription*.

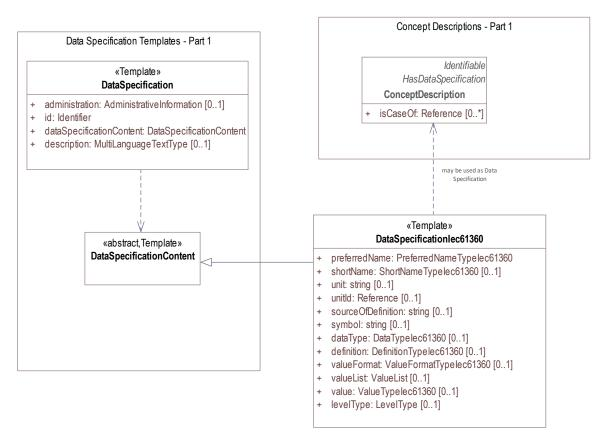


Figure 7 Overview Relationship Metamodel Part 1 a & Data Specifications IEC 61360

IEC 61360 is a standard that describes how to define the semantics of properties in a data dictionary. Part 1 does not prescribe how to define a concept description; it only supports the definition of concept descriptions. To do so, a data specification template needs to be assigned to the concept description. Which data specification is made available is defined via *HasDataSpecification/dataSpecification*.

The legend for understanding the UML diagrams and the table specification of the classes is explained in Annex C and Annex D.

Note: an xmi representation of the UML model can be found in the repository "aas-specs" in the github project admin-shell-io: https://github.com/admin-shell-io/aas-specs/.

6 Predefined Template for IEC61360 Properties, Value Lists, and Values (normative)

6.1 Data Specification IEC61360 Template Specification

Template:	IEC61360			
ID:	https://admin-shell.io/DataSpecificationTemplates/DataSpecificationlec61360/3/0			
administration:	version: 3	revision: 0	creator: IDTA	
id:	https://admin-shell.io/	<u>DataSpecificationTemp</u>	plates/DataSpecificationlec61360/3	
	< <deprecated>> https://admin- shell.io/DataSpecificationTemplates/DataSpecificationlec61360/3/0</deprecated>			
	< <deprecated>> http://admin- shell.io/DataSpecificationTemplates/DataSpecificationlec61360/3/0</deprecated>			
	< <deprecated>> https://admin- shell.io/DataSpecificationTemplates/DataSpecificationIEC61360/3/0</deprecated>			
	< <deprecated>> http://admin- shell.io/DataSpecificationTemplates/DataSpecificationIEC61360/3/0</deprecated>			
dataSpecificatio nContent:	DataSpecificationlec61360			
description (EN):	Data specification template for concept descriptions for properties and values conformant to IEC 61360.			

This value of DataSpecification/id, i.e. here https://admin-shell.io/DataSpecificationTemplates/DataSpecificationlec61360/3, will be used as value for hasDataSpecification/dataSpecification (see Part 1).

The namespace of the data specification template has the qualifier "IEC:" this qualifier can be used as substitute for https://admin-shell.io/DataSpecificationTemplates/DataSpecificationlec61360/3/0.

Examples: IEC:DataSpecificationlec61360/preferredName or IEC:DataSpecificationlec61360/levelType/min or IEC:LevelType/min.

6.2 Data Specification IEC61360 Attributes

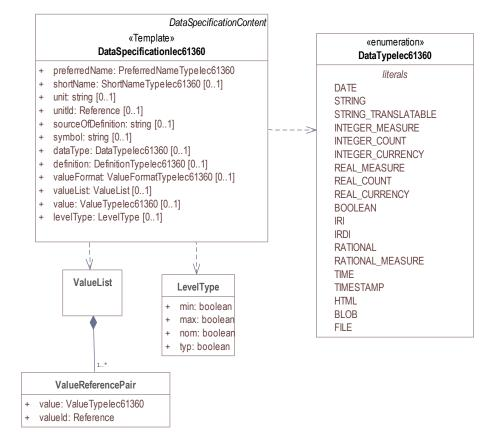


Figure 8 Metamodel of Data Specification IEC61360

Class:	DataSpecificationlec61360 < <template>></template>			
Explanation:	Content of data specification template for concept of and value lists conformant to IEC 61360.	escriptions for properties, value	es,	
	Note: for details, please refer to [IEC61360-1], property, value_list and term			
	Constraint AASc-3a-010: If DataSpecificationlec61360/value is not empty, DataSpecificationlec61360/valueList shall be empty, and vice versa.			
	Note 1: it is also possible that both DataSpecificationlec61360/value and Specificationlec61360/valueList are empty. This is the case for concept descriptions that define the semantics of a property but do not have an enumeration (valueList) as data type. Note 2: although it is possible to define a concept description for a value list, it is not possible to reuse this value list. It is only possible to directly add a value list as data type to a specific semantic definition of a property.			
	Constraint AASc-3a-009: If DataSpecificationlec61360/dataType is one of INTEGER_MEASURE, REAL_MEASURE, RATIONAL_MEASURE, INTEGER_CURRENCY, REAL_CURRENCY, then DataSpecificationlec61360/unit or DataSpecificationlec61360/unitId shall be defined.			
Inherits from:	DataSpecificationContent			
Attribute	Explanation	Туре	Card	
preferredName	Preferred name in different languages	PreferredNameTypelec613 60	1	

Class:	DataSpecificationlec61360 < <template>></template>			
	Note: for details, please refer to [IEC61360-1], preferred_name			
	Constraint AASc-3a-002: DataSpecification-lec61360/preferredName shall be provided at least in English.			
	Short name	ShortNameTypelec61360	01	
shortName	Note: for details, please refer to [IEC61360-1], short_name			
	Unit in case of a quantitative property	string	01	
unit	Note 1: for details, please refer to [IEC61360-1], unit_in_text Note 2: only the primary unit is supported.			
	Unique unit ID	Reference	01	
	Unit and unitId need to be consistent if both attributes are set	Kelefielice	01	
unitId	Note 1: for details, please refer to [IEC61360-1], unit_of_measure Note 2: it is recommended to use an external reference ID.			
	Source of definition	string	01	
sourceOf- Definition	Note: for details, please refer to [IEC61360-1], source_document_of_definition			
	Symbol	string	01	
symbol	Note: for details, please refer to [IEC61360-1], preferred_letter_symbol			
	Deta Type	DeteTymelesC42C0	01	
dataType	Data Type Note: for details, please refer to [IEC61360-1], data_type	DataTypelec61360	01	
	Definition in different languages	DefinitionTypelec61360	01	
definition	Note: for details, please refer to [IEC61360-1], definition			
	Value Ferrent	Value Ferrardia - 04000	0.4	
	Value Format	ValueFormatlec61360	01	
valueFormat	Note: for details, please refer to [IEC61360-1], value_format			
valual ist	Enumerated list of allowed values	ValueList	01	
valueList	Note 1: for details, please refer to [IEC61360-1], enumerated_list_of_terms.			

Class:	DataSpecificationlec61360 < <template>></template>		
	Note 2: for ease of usage, the value list is modelled as value/valueld list in this data specification template.		
	Value (typically within a value list)	ValueTypelec61360	01
value	Note: for details, please refer to [IEC61360-1], term/preferred_letter_symbol_in_text		
levelType	Value represented by up to four variants of a numeric value in a specific role: MIN, NOM, TYP and MAX.	LevelType	01
, , , , , , , , , , , , , , , , , , ,	Note: for details, please refer to [IEC61360-1], LEVEL_TYPE(MIN,NOM,TYP,MAX)		

- Note 1: IEC 61360 also requires a globally unique identifier for a concept description. This ID is not part of the data specification template. Instead, the *ConceptDescription/id* as inherited via *Identifiable* is used. The same applies to administrative information like the version and revision.
- Note 2: ConceptDescription/idShort and DataSpecificationlec61360/shortName are very similar. However, in this case, shortName is explicitly added to the data specification.
- Note 3: the same applies to ConceptDescription/displayName and DataSpecificationIec61360/preferredName.
- Note 4: the same applies to ConceptDescription/description and DataSpecificationIec61360/definition.

6.3 Enumeration Data Type IEC61360

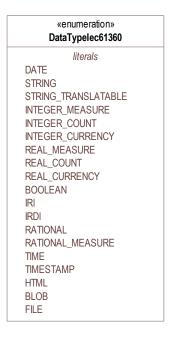


Figure 9 Metamodel of Data Type IEC 61360

Enumeration:	DataTypelec61360
Explanation:	Enumeration of simple data types for an IEC 61360 concept description using the data specification template DataSpecificationIec61360
Set of:	

Enumeration:	DataTypelec61360
Explanation:	Enumeration of simple data types for an IEC 61360 concept description using the data specification template DataSpecificationlec61360
Literal	Explanation
DATE	values containing a calendar date, conformant to ISO 8601:2004 Format yyyy-mm-dd
	Note: for details, please refer to [IEC61360-1], specific STRING_TYPE, the DATE_TYPE.
	Example from IEC 61360-1:2017: "1999-05-31" is the [DATE] representation of: "31 May 1999".
STRING	values consisting of a sequence of characters, which cannot be translated into other languages
	Note 1: for details, please refer to [IEC61360-1], specific STRING_TYPE, the NON_TRANSLATABLE_STRING_TYPE.
	Note 2: IEC61360 does not request to use more specific string types like TRANSLATBLE_STRING_TYPE, NON_TRANSLATABLE_STRING_TYPE, DATE_TIME_TYPE, DATE_TYPE, TIME_TYPE, IRDI_STRING, URI_TYPE, and HTML5_TYPE. It is requested to use the more specific data types in the ASS, if applicable ² .
STRING_TRANSLATABLE	values containing string, but which shall be represented as different strings in different languages
	Note: for details, please refer to [IEC61360-1], specific STRING_TYPE, the TRANSLATABLE_STRING_TYPE
INTEGER_MEASURE	values containing values that are a measure of the type INTEGER. In addition, such a value comes with a physical unit.
	Note: for details, please refer to [IEC61360-1], specific INTEGER (or INT_TYPE) NUMBER_TYPE, the INT_MEASURE_TYPE
INTEGER_COUNT	values containing values of the type INTEGER, but which are no currencies or measures
	Note 1: for details, please refer to [IEC61360-1], specific NUMBER_TYPE, the INT_TYPE (or just INTEGER). For more specific data types, INTEGER_MEASURE_TYPE or INTEGER_CURRENCY_TYPE may be used. Note 2: it is requested to use the more specific data types in the ASS, if applicable.
INTEGED CURRENCY	values containing values of the time INTECED which are surrential
INTEGER_CURRENCY	values containing values of the type INTEGER, which are currencies
	Note: for details, please refer to [IEC61360-1], specific INTEGER NUMBER_TYPE, the INT_CURRENCY_TYPE

² This is also requested in ECLASS, see https://eclass.eu/support/technical-specification/structure-and-elements/value

Enumeration:	DataTypelec61360
Explanation:	Enumeration of simple data types for an IEC 61360 concept description using the data specification template DataSpecificationlec61360
REAL_MEASURE	values containing values that are measures of the type REAL. In addition, such a value comes with a physical unit. Note: for details, please refer to [IEC61360-1], specific REAL NUMBER_TYPE, the REAL_MEASURE_TYPE
REAL_COUNT	values containing numbers that can be written as a terminating or non-terminating decimal; i.e. a rational or irrational number, which is neither a currency nor a measures
	Note 1: for details, please refer to [IEC61360-1], specific NUMBER_TYPE, the REAL_TYPE. For more specific data types REAL_MEASURE_TYPE or REAL_CURRENCY_TYPE may be used.
	Note 2: it is requested to use the more specific data types in the AAS, if applicable.
REAL_CURRENCY	values containing values of the type REAL, which are currencies
	Note: for details, please refer to [IEC61360-1], specific REAL NUMBER_TYPE, the REAL_CURRENCY_TYPE
DOOL FANI	TRUE
BOOLEAN	values representing truth of logic or Boolean algebra (TRUE, FALSE)
	Note 1: for details, please refer to [IEC61360-1], BOOLEAN_TYPE.
	Note 2: in IEC 61360, the values are Yes and No. In the AAS, the values are TRUE (for "Yes") and FALSE (for "No").
IRI	values containing values of the type STRING conformant to Rfc
IKI	3987
	Note 1: for details, please refer to [IEC61360-1], specific STRING_TYPE, the URI_TYPE.
	Note 2: However, the AAS supports the more generic IRI. An IRI type particularly allows to express a URL or a URI. If the IRI represents an address to a file, FILE shall be used.
IRDI	values conforming to ISO/IEC 11179 series global identifier sequences
	Note 1: for details, please refer to [IEC61360-1], specific STRING_TYPE, the IRDI_STRING.
	Note 2: IRDI can be used instead of the more specific data types ICID or ISO29002_IRDI.
	Note 3: ICID values are values conformant to an IRDI, where the delimiter between RAI and ID is "#", while the delimiter between DI and VI is confined to "##".
	Note 4: ISO29002_IRDI values are values containing a global identifier that identifies an administrated item in a registry. The structure of this identifier complies with the identifier syntax defined in

Enumeration:	DataTypelec61360
Explanation:	Enumeration of simple data types for an IEC 61360 concept description using the data specification template DataSpecificationlec61360
	ISO/TS 29002-5. The identifier shall fulfil the requirements specified in ISO/TS 29002-5 for an "international registration data identifier" (IRDI).
RATIONAL	Values containing values of the type RATIONAL, which are no measures
	Examples: ½, ¾ or 7/2
	Note 1: for details, please refer to [IEC61360-1], specific NUMBER_TYPE, the RATIONAL_TYPE.
	Note 2: it is requested to use the more specific data types in the AAS, if applicable.
RATIONAL_MEASURE	values containing values of the type RATIONAL. In addition, such a value comes with a physical unit.
	Note: for details, please refer to [IEC61360-1], specific RATIONAL NUMBER_TYPE, the RATIONAL_MEASURE_TYPE
TIME	values containing a time conformant to ISO 8601:2004 but restricted to what is allowed in the corresponding type in xml.
	Format hh:mm (ECLASS)
	Example from IEC 61360-1:2017: "13:20:00-05:00" is the [TIME] representation of: 1.20 p.m. for Eastern Standard Time, which is 5 hours behind Coordinated Universal Time (UTC).
	Note: for details, please refer to [IEC61360-1], specific STRING_TYPE, the TIME_TYPE
TIMESTAMP	values containing a time conformant to ISO 8601:2004 but restricted to what is allowed in the corresponding type in xml.
	Format yyyy-mm-dd hh:mm (ECLASS)
	Note: for details, please refer to [IEC61360-1], specific STRING_TYPE, the DATE_TIME_TYPE.
E11 E	
FILE	values containing an address to a file. The values are of the type URI and can represent an absolute or relative path.
	Note: [IEC61360-1] does not explicitly support the file type. It would map to the URI_TYPE.
LITAN	Values containing atting with
HTML	Values containing string with any sequence of characters, using the syntax of HTML5 (see W3C Recommendation 28:2014)

Enumeration:	DataTypelec61360	
Explanation:	Enumeration of simple data types for an IEC 61360 concept description using the data specification template DataSpecificationlec61360	
	Note: for details, please refer to [IEC61360-1], specific STRING_TYPE, the HTML5_TYPE.	
BLOB	values containing the content of a file. Values may be binaries.	
	HTML conformant to HTML5 is a special blob.	
	In IEC61360, <i>binary</i> is a sequence of bits, each bit being represented by "0" and "1" only. A binary is a blob. However, a blob may also contain other source code.	
	Note: for details, please refer to [IEC61360-1], BINARY_TYPE	

6.4 Level Type



Figure 10 Metamodel of Level Type

Class:	LevelType			
Explanation:	Value represented by up to four variants of a numeric value in a specific role: MIN, NOM, TYP, and MAX. True means that the value is available, false means the value is not available.			
	Note: for details, please refer to [IEC61360-1], LE	VEL_TYPE		
	EXAMPLE from [IEC61360-1]: in case of a property which is of the LEVEL_TYPE min/max - Note: for details, please refer to [IEC61360-1], LEVEL_TYPE			
Inherits from:	DataSpecificationContent			
Attribute	Explanation	Туре	Card.	
min	Minimum of the value	boolean	1	
nom	Nominal value (value as designated)	boolean	1	
typ	Value as typically present	boolean	1	
max	Maximum of the value	boolean	1	

Note: This is how the AAS deals with the following combinations of level types:

- 1. If all attributes are false, the concept is mapped to a Property and level type is ignored.
- 2. If a maximum of one attribute is set to true, the concept is mapped to a Property.
- 3. If min and max are set to true, the concept is mapped to a Range.
- 4. If more than one attribute is set to true, does not include min and max only (see second case), the concept is mapped to a *SubmodelElementCollection* with the corresponding number of Properties. Example: If the attributes min and nom are set to true, the concept is mapped to a *SubmodelElementCollection* with two Properties: min and nom. The data type of both Properties is the same.
- In the cases 2 and 4, the *semanticId* of the Property or Properties within the *SubmodelElementCollection* needs to include information about the level type. Otherwise, the semantics is not described in a unique way. In [27], IRDI paths are introduced. However, no rules of how to map IRDI paths to *References* for semanticIds have yet been defined.
- It is not recommended to use level type when defining concept descriptions for Properties, except for ranges (i.e. min and max). This is considered to be a deprecated way of defining property sets. See also [27], where one proposal on how to deal with level type is to remove the level type and to define several properties instead.

6.5 Value List Attributes

"ValueList" allows to define an enumeration type for a property. The value list is a set of value reference pairs.

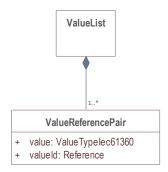


Figure 11 Metamodel of Value List

Class:	ValueList		
Explanation:	A set of value reference pairs		
	Note: for details, please refer to [IEC61360-1], value_list/enumerated_list_of_terms.		
Inherits from:			
Attribute	Explanation	Туре	Card.
valueReferencePair	A pair of a value together with its global unique ID.	ValueReferencePair	1*

Class:	ValueReferencePair				
Explanation:	A value reference pair within a value list. Each value has a global unique ID defining its semantic.				
Inherits from:					
Attribute	Explanation	Explanation Type Card.			
value	the value of the referenced concept definition of the value in <i>valueld</i> .	ValueTypelec61360	1		
valueld	Global unique ID of the value	Reference	1		

30 | Asset Administration Shell Specification - Part 3a: Data Specification - IEC 61360

Class:	ValueReferencePair			
	Note: it is recommended to use an external reference.			

7 Mapping IEC 61360 Data Types to XSD Data Types

Using a concept description requires mapping the data type of the concept description to a conformant type in xsd (for example in *Property/valueType*).

Examples for the different IEC 61360 data types can be found here: https://eclass.eu/support/technical-specification/structure-and-elements/value.

Data Type IEC 61360	xsd Value Type ³	Example Values IEC 61360 ⁴
DATE	xs:date	1979-01-15
STRING	xs:string	"DN 700"
		"10 Mbps"
STRING_TRANSLATABLE	Mapped to MultiLanguageProperty, i.e. type MultiLanguageText	
	Note: for details, please see Part 1 of the document series "Details of the Asset Administration Shell".	
INTEGER_MEASURE	xs:integer	1
		10
		111
INTEGER_COUNT	xs:integer	1
		10
		111
INTEGER_CURRENCY	xs:integer	1
		10
		111
REAL_MEASURE	xs:double or xs:float	1.5
	(depending on needed precision)	102.35

³ Property/valueType, Range/valueType, etc. are each of type DataTypeDefXsd. Note: for submodel elements like Blob and File or MultiLanguageProperty and ReferenceElement, there is no explicitly defined valueType attribute because the data type is implicitly defined and fix (BlobType, PathType or MultiLanguageTextType, Reference).

⁴ Source for most examples for the different IEC 61360 data types: https://eclass.eu/support/technical-specification/structure-and-elements/value. The IRDI example for STRING was moved to IRDI.

Data Type IEC 61360	xsd Value Type ³	Example Values IEC 61360 ⁴		
REAL_COUNT	xs:double or xs:float (depending on needed precision)	1.5 102.35		
REAL_CURRENCY	xs:double or xs:float (depending on needed precision)	1.5 102.35		
BOOLEAN	xs:boolean	Yes		
	with "Yes" mapped to "true" and "No" mapped to "false"	No		
IRI	xs: anyURI or mapped to ReferenceElement	http://www.eclass-cdp.com		
IRDI	xs:string or mapped to ReferenceElement	0173-1#01-ADG629#001		
	Note: for details, please see Part 1 of the document series "Details of the Asset Administration Shell".			
RATIONAL	xs:string	1/3		
NATIONAL	75.5tillig	1 2/3		
RATIONAL_MEASURE	xs:string	1/3		
		1 2/3		
TIME	xs:time	12:45		
TIMESTAMP	xs:dateTime	1979-01-15T12:45:00Z		
FILE	Mapped to submodel element File, i.e. type PathType	./documents/example.pdf		
	Note: for details, please see Part 1 of the document series "Details of the Asset Administration Shell".			
HTML	Mapped to submodel element Blob, i.e. type BlobType			
	Note: for details, please see Part 1 of the document series "Details of the Asset			

Data Type IEC 61360	xsd Value Type ³	Example Values IEC 61360 ⁴		
	Administration Shell".			
BLOB	Mapped to submodel element Blob, i.e. type BlobType			
	Note: for details, please see Part 1 of the document series "Details of the Asset Administration Shell".			

Figure 12 Mapping IEC 61360 Data Types to xsd Data Types

8 Category of Concept Descriptions

Note: the attribute category of referables was set to deprecated in V3.0 of Part 1. Hence this clause informs about the meaning, in case applications are still using the attribute category.

Although the IEC 61360 attributes listed in this template are defined for properties and values only, it is also possible to use the template for other definitions as long as no specific data specifications for concept descriptions for these elements are available. This is shown in Table 1, Table 2 and Table 4.

For the meaning of the content attributes of the IEC 61360 data specification template, please refer to IEC 61360 and/or ECLASS.

The data specification template can be used to describe both properties and values.

See Figure 7 Overview Relationship Metamodel Part 1 a & Data Specifications IEC 61360 on how data specification templates are related to concept descriptions. Figure 13 lists all categories used for concept descriptions⁵.

The following tables recommend using specific categories to distinguish which kind of concept is described. They also give advice on which attributes need to be filled for which category of concept description.

«enumeration» ConceptDescriptionCategories «enum» APPLICATION_CLASS «enum» CAPABILITY «enum» COLLECTION «enum» DOCUMENT «enum» ENTITY «enum» EVENT «enum» FUNCTION «enum» PROPERTY «enum» VALUE «enum» RANGE «enum» QUALIFIER_TYPE «enum» REFERENCE «enum» RELATIONSHIP

Figure 13 Categories of Concept Descriptions (non-normative)

⁵ Note: although the possible categories are listed as enumeration, no enumeration has been defined for Referable/category.

Attribute	Property	Property	Property	Multi- Language- Property	Range
Category of Concept Description	VALUE	PROPERTY	PROPE RTY	PROPERTY	PROPERTY
Category of Submodel- Element	CONSTANT	VARIABLE	PARA METER		
preferredName ⁷	m	m	m	m	m
shortName	(m)	(m)	(m)	(m)	(m)
unit	(m)	(m)	(m)		(m)
unitld	(m)	(m)	(m)		(m)
sourceOfDefinition	0	0	0	0	0
symbol	0	0	0		
dataType	m ⁸	m ⁸	m ⁸	STRING_TRANS LATABLE	INTEGER_* or REAL_*
definition	(m)	m	m	m	m
valueFormat	0	0	0		0
valueList		0	0		
value	m				
valueld	0				
levelType					Min = true Max = true

Table 1 IEC61360 Data Specification Template for Properties and Ranges

 $^{6 \}text{ m}$ = mandatory, o = optional, (m) = conditionally mandatory or recommended to be added

⁷ Mandatory in at least one language. Preferably, an English preferred name should always be defined.

⁸ All IEC 61360 data types except STRING_TRANSLATABLE, IRI, IRDI, HTML, FILE, BLOB.

Attribute ⁶	Reference- Element	File ⁹	Blob ⁹	Capability ⁹	Relationship- Element ⁹	AnnotatedRel ationship- Element ⁹
Category of Concept Description	REFERE NCE	DOCUM ENT	DOCUM ENT	CAPABIL ITY	RELATI ONSHIP	RELATI ONSHIP
Category of Submodel- Element						
preferredNam e ⁷	m	m	m	m	m	m
shortName	(m)	(m)	(m)	(m)	(m)	(m)
unit						
unitld						
sourceOf- Definition	0	0	0	0	0	0
symbol						
dataType	string or Iri or Irdi or Icid or iso29002 Irdi	file	blob or html5			
definition	m	m	m	m	m	m
valueFormat						
valueList						
value						
valueld						
levelType						

Table 2 IEC61360 Data Spec. Template for Other Data Elements, Relationships Elements and Capabilities

-

⁹ Template only used until explicit template is available for defining the corresponding types of elements.

Attribute	SubmodelElementList ⁹	SubmodelElementColle ction ⁹	Operation ⁹	EventElement ⁹	Entity®
Category of Concept Description	COLLECTION	ENTITY	FUNCTION	EVENT	ENTITY
Category of Submodel- Element					
preferredName ⁷	m	m	m	m	m
shortName	(m)	(m)	(m)	(m)	(m)
unit					
unitld					
sourceOfDefinition	0	0	0	0	0
symbol					
dataType					
definition	m	m	m	m	m
valueFormat					
valueList					
value					
valueld					
levelType					

Table 3 IEC612360 Data Specification Template for Other Submodel Elements

Attribute	Submodel ⁹	Qualifier ⁹	SpecificAssetId
Category of Concept Description	APPLICATION_CLASS	QUALIFIER_TYPE	PROPERTY
Category of Element			
preferredName	m	m	m
shortName	(m)	(m)	(m)
unit			
unitld			
sourceOfDefinition	0	0	0
symbol			
dataType		m	m
definition	m	m	m
valueFormat		0	0
valueList		0	
value			
valueld			
levelType			

Table 4 Other Elements with semanticld

Cross-Constraints and Invariants for Predefined Data Specifications (normative)

9.1 General

This clause documents constraints in the context of the predefined data specifications that cannot be assigned to a single class, i.e. that are no class invariants.

A class invariant is a constraint that must be true for all instances of a class at any time.

Note: these constraints include elements of Part 1, V3.0 of the document series "Specification of the Asset Administration Shell" [AAS-Part1].

9.2 Constraints for Data Specification IEC61360

Constraint AASc-3a-004: For a ConceptDescription with category PROPERTY or VALUE using data specification template IEC61360 (https://admin-

shell.io/DataSpecificationTemplates/DataSpecificationIec61360/3), DataSpecificationIec61360/dataType is mandatory and shall be one of DATE, STRING, STRING_TRANSLATABLE, INTEGER_MEASURE, INTEGER COUNT, INTEGER CURRENCY, REAL MEASURE, REAL COUNT, REAL CURRENCY, BOOLEAN, RATIONAL, RATIONAL_MEASURE, TIME, TIMESTAMP.

Note: categories are deprecated since V3.0 of Part 1 of the document series "Details of the Asset Administration Shell".

Constraint AASc-3a-005: For a ConceptDescription with category REFERENCE using data specification template IEC61360 (https://admin-shell.io/DataSpecificationTemplates/DataSpecificationlec61360/3), DataSpecificationlec61360/dataType shall be one of STRING, IRI, IRDI.

Note: categories are deprecated since V3.0 of Part 1 of the document series "Details of the Asset Administration Shell".

Constraint AASc-3a-006: For a ConceptDescription with category DOCUMENT using data specification template IEC61360 (https://admin-shell.io/DataSpecificationTemplates/DataSpecificationIec61360/3), DataSpecificationlec61360/dataType shall be one of FILE, BLOB, HTML.

Note: categories are deprecated since V3.0 of Part 1 of the document series "Details of the Asset Administration Shell"

Constraint AASc-3a-007: For a ConceptDescription with category QUALIFIER TYPE using data specification template IEC61360 (https://admin-

shell.io/DataSpecificationTemplates/DataSpecificationlec61360/3), DataSpecificationlec61360/dataType is mandatory and shall be defined.

Note: categories are deprecated since V3.0 of Part 1 of the document series "Details of the Asset Administration

Constraint AASc-3a-008: For a ConceptDescription using data specification template IEC61360 (https://admin-shell.io/DataSpecificationTemplates/DataSpecificationlec61360/3), DataSpecificationlec61360/definition is mandatory and shall be defined at least in English. Exception: the concept description describes a value, i.e. DataSpecificationlec61360/value is defined.

<u>Constraint AASc-3a-003</u>: For a *ConceptDescription* referenced via *ValueList/valueId* and using data specification template IEC61360 (https://admin-

shell.io/DataSpecificationTemplates/DataSpecificationlec61360/3), *DataSpecificationlec61360/value* shall be set.

<u>Constraint AASc-3a-050</u>: If the *DataSpecificationContent DataSpecificationlec61360* is used for an element, the value of *HasDataSpecification/dataSpecification* shall contain the external reference to the IRI of the corresponding data specification template https://adminshell.io/DataSpecificationTemplates/DataSpecificationlec61360/3.

10 Primitive and Simple Data Types (normative)

10.1 Predefined Simple Data Types

The metamodel of the Asset Administration Shell [AAS-Part1] uses basic data types as defined in the XML Schema Definition (XSD)¹⁰. For an overview of the types used in this document, see Table 5. Their definition is outside the scope of this document.

The meaning and format of xsd types is specified in https://www.w3.org/XML/Schema. The simple type "langString" is specified in the Resource Description Framework (RDF)¹¹.

Table 5 Simple Data Types Used in Metamodel

Source	Basic Data Type	Value Range	Sample Values
xsd	boolean	true, false	true, false
xsd	string	Character string (but not all Unicode character strings)	"Hello world", "Καλημέρα κόσμε", ハローワールド"
rdf	langString	Strings with language tags	"Hello"@en, "Hallo"@de. Note that this is written in RDF/Turtle syntax, and that only "Hello" and "Hallo" are the actual values.

Simple data types start with a small letter.

10.2 Basic and Primitive Data Types

Table 6 lists the Primitives used in the metamodel. Primitive data types start with a capital letter.

Primitive	Definition	Value Examples
	LangStringSet Each langString within the array of	"Greatest permissible rotation speed with which the motor or feeding unit may be operated."
DefinitionTypelec61360	strings has a length of maximum 1,023 and a minimum of 1 characters.	Note: see Figure 2
		In xml:
	Array of elements of type langString	<pre><aas:langstring lang="EN">This is a multi-language value in English</aas:langstring></pre>
	Note 1: langString is a RDF data type.	<pre><aas:langstring lang="DE"> Das ist ein Multi-Language- Wert in Deutsch </aas:langstring></pre>
	Note 2: a langString is a string value tagged with a language code.	In rdf:
LangStringSet		
	The realization of a technology depend on the serialization rules.	"This is a multi-language value in English"@en ; "Das ist ein Multi-Language-Wert in Deutsch"@de
	Note: as defined in Part 1, [AAS-Part1].	In JSON:
		"description": [
		{

¹⁰ https://www.w3.org/XML/Core/, formerly https://www.w3.org/XML/Schema

¹¹ see: https://www.w3.org/TR/rdf11-concepts/

Primitive	Definition	Value Examples
		"language":"en", "text": "This is a multi-language value in English." }, { "language":"de", "text": "Das ist ein Multi-Language-Wert in Deutsch." }
PreferredNameTypelec6136	LangStringSet Each string with a length of maximum 255 and minimum of 1 characters. Note 1: it is advised to keep the length of the name limited to 35 characters. Note 2: for details, please refer to [IEC61360-1], preferred_name	"max. rotation speed"@EN Note: see Figure 2.
ShortNameTypelec61360	LangStringSet Each string with a length of maximum 18 and a minimum of 1 characters. Note: for details, please refer to [IEC61360-1], short_name	"d_out" Note: See Figure 6
ValueFormatTypelec61360	Note: for details, please refer to [IEC61360-1], value_format. The value format is based on ISO 13584-42 and IEC 61360-2.	"NR33.3ES2" Note: see Figure 6
ValueTypelec61360	string with a length of maximum 2000 and minimum of 1 characters.	"Blue" "1000"

Table 6 Primitive DataTypes Used in Metamodel

11 Mappings to Data Formats to Share I4.0-Compliant Information (normative)

11.1 General

Part 1 of the document series introduces the need for different serialization formats and described when which format is used. Part 1 also introduces the implementation guide for embedded data specifications. Hence, only the links to the different schemas derived for the formats XML, JSON, and RDF are provided in the following. Further information can be found in [AAS-Part1].

11.2 XML

The metamodel of an Asset Administration Shell needs to be serialized for import and export scenarios. XML is a possible serialization format.

- Note 1: the xml schema (.xsd files) is maintained in the repository "aas-spec" of the github project admin-shell-io [25]: aas-specs-3.0\schemas\xml.
- Note 2: the mapping rules of how to derive the xml schema from the technology-neutral metamodel as defined in this specification can be found here: aas-specs-3.0\schemas\xml\Readme.md#xml-mappingrules.
- Note 3: example files can be found here: aas-specs-3.0\schemas\xml\examples.

11.3 **JSON**

JSON¹² (JavaScript Object Notation) is a further serialization format that serializes the metamodel of an Assest Administration Shell for import and export scenarios.

Additionally, JSON format is used to describe the payload in the http/REST API for active Asset Administration Shells [14].

- Note 1: the JSON schema (.json files) is maintained in the repository "aas-spec" of the github project admin-shell-io [25]: h aas-specs-3.0\schemas\json
- Note 2: the mapping rules of how to derive the JSON schema from the technology-neutral metamodel as defined in this specification can be found here: aas-specs-3.0\schemas\json\Readme.md#json-mappingrules
- Note 3: example files can be found here: aas-specs-3.0\schemas\json\examples.

11.4 **RDF**

The Resource Description Framework (RDF) [26] is the recommended standard of the W3C to unambiguously model and present semantic data. RDF documents are structured in the form of triples, consisting of subjects, relations, and objects. The resulting model is often interpreted as a graph, with the subject and object elements as the nodes and the relations as the graph edges.

- Note 1: the RDF scheme/OWL files (.ttl files) are maintained in the repository "aas-spec" of the github project adminshell-io [25]: aas-specs-3.0\schemas\rdf
- Note 2: the mapping rules of how to derive the RDF schema from the technology-neutral metamodel as defined in this specification can be found here: aas-specs-3.0\schemas\rdf\Readme.md#rdf-mappingrules
- Note 3: example files can be found here: aas-specs-3.0\schemas\rdf\examples

¹² see: https://tools.ietf.org/html/rfc8259 or https://www.ecma-international.org/publications/standards/Ecma-404.htm

12 Summary and Outlook

This document provides a metamodel for specifying data specification templates for defining concept descriptions for properties and values. These data specification templates are conformant to IEC 61360.

This document is part of the document series "Specification of the Asset Administration Shell".

Additional parts of the document series cover (see [14]):

- the information model that is the basis for file exchange and interface payload definition (Part 1),
- a file exchange format AASX (Part 5),
- interfaces and APIs for accessing the information of Asset Administration Shells (access, modify, query, and execute information and active functionality; Part 2),
- security aspects including access control (part 3),
- physical units as used to define the semantics of quantifiable properties in IEC 61360 (Part 3b).

Annex A. Background Information

General

This clause provides general information about sources of information and relevant concepts for the data specification under consideration, as well as its usage in the context of the Asset Administration Shell. It is not normative.

Data Elements (Part 1)

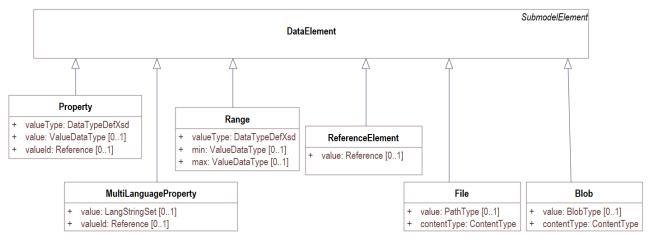


Figure 14 Metamodel of Data Elements (Part 1)

The data specification template IEC61360 is relevant for the definition of concept descriptions for data elements (Figure 14). Submodel Elements inherit from *hasSemantics*, i.e. they have a semanticld and optionally some additional supplementary semantic IDs (Figure *15*).

Figure 7 Overview Relationship Metamodel Part 1 a & Data Specifications IEC 61360 gives an overview of the relationship of concept descriptions (*ConceptDescription*) and data specifications (DataSpecification, *DataSpecificationContent* and *HasDataSpecification*) from Part 1 for this concrete data specification template.

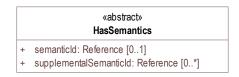


Figure 15 Metamodel of HasSemantics (Part 1)

Clause 8 describes how to use the data specification template to describe further of the metamodel as specified in Part 1 that may also have semantics assigned to them (by inheriting from HasSemantics): Submodel, all other SubmodelElements, SpecificAssetId, Qualifier, and Extension. In these cases, the preferred name and the definition are mainly used to provide a minimum of information on what the corresponding value is about.

Examples

Figure 16 shows an example of a property with idShort "MaxRotationSpeed" with a semantic ID referring to a concept description "MaxRotationSpeed". The concept description shows that MaxRotationSpeed is a quantitative property because the data type is one of *_MEASURE, namely INTEGER_MEASURE. In this case, the definition of a physical unit is mandatory. It is "1/min" for MaxRotationSpeed. A unique ID is also provided for this physical unit. Concept descriptions for physical units are described e.g. in Part 4b of this document series on the Details of the Asset Administration Shell.

The type INTEGER_MEASURE of the concept description is mapped to xs:integer of the property.

Submodel Elem	ent (Property)		
Referable:			
idShort:	MaxRotationSpeed		
category:	PARAMETER		
::::::::::::::::::::::::::::::::::::::			
HasExtension:			
Kind (of model)	:		
kind:	Instance		
Semantic ID:			
semanticld:	(ConceptDescription) 0173-1#02-BAA120#008		
Supplemental S	emantic IDs:		
Qualifiable:			
HasDataSpecific	cation (Reference):		
ConceptDescrip	tion		
Referable:			
idShort:	MaxRotationSpeed		
category:	PROPERTY		
HasExtension:			
Identifiable:			
id:	0173-1#02-BAA120#008		
id (Base64):	MDE3My0xlzAyLUJBQTEyMCMwMDg=		
version:	008		
revision:			
isCaseOf:			
U D . C . 'C			
HasDataSpecifi	cation (records of embedded data specification):		
dataSpec.[0] / F	Reference:		
dataSpec.[0] / F	Reference:		
dataSpec.[0] / F dataSpec.[0]:	Reference: (Global Reference) http://admin-shell.io/DataSpecificationTemplates/DataSpecificationIEC61360/3/0		
dataSpec.[0] / F dataSpec.[0]: dataSpec.[0] / C	Reference: (Global Reference) http://admin-shell.io/DataSpecificationTemplates/DataSpecificationIEC61360/3/0		
dataSpec.[0] / F dataSpec.[0]: dataSpec.[0] / C Data Specificati	Reference: (GlobalReference) http://admin-shell.io/DataSpecificationTemplates/DataSpecificationIEC61360/3/Content: content: content IEC61360:		
dataSpec.[0] / F dataSpec.[0]: dataSpec.[0] / C Data Specificati preferredName:	Reference: (GlobalReference) http://admin-shell.io/DataSpecificationTemplates/DataSpecificationIEC61360/3/Content: content: content IEC61360:		
dataSpec.[0] / F dataSpec.[0]: dataSpec.[0] / C	Reference: (GlobalReference) http://admin-shell.io/DataSpecificationTemplates/DataSpecificationIEC61360/3/Content: ion Content IEC61360: [en] Max. rotation speed		
dataSpec.[0] / F dataSpec.[0]: dataSpec.[0] / C Data Specificati preferredName: unit: unitld:	Reference: (GlobalReference) http://admin-shell.io/DataSpecificationTemplates/DataSpecificationIEC61360/3/Content: ion Content IEC61360: [en] Max. rotation speed 1/min (GlobalReference) 0173-1#05-AAA650#003		
dataSpec.[0] / F dataSpec.[0]: dataSpec.[0] / C Data Specificati preferredName: unit:	Reference: (GlobalReference) http://admin-shell.io/DataSpecificationTemplates/DataSpecificationIEC61360/3/CContent: ion Content IEC61360: [en] Max. rotation speed 1/min		
dataSpec.[0] / F dataSpec.[0]: dataSpec.[0] / C Data Specificati preferredName: unit: unitld: dataType: definition:	Reference: (GlobalReference) http://admin-shell.io/DataSpecificationTemplates/DataSpecificationIEC61360/3/Content: ion Content IEC61360: [en] Max. rotation speed 1/min (GlobalReference) 0173-1#05-AAA650#003 INTEGER_MEASURE		
dataSpec.[0] / F dataSpec.[0]: dataSpec.[0] / C Data Specificati preferredName: unit: unitld: dataType:	Reference: (GlobalReference) http://admin-shell.io/DataSpecificationTemplates/DataSpecificationIEC61360/3/Content: ion Content IEC61360: [en] Max. rotation speed 1/min (GlobalReference) 0173-1#05-AAA650#003 INTEGER_MEASURE		

Figure 16 Example Quantitative Property MaxRotationSpeed in AASX Package Explorer

Figure 7 shows a property "CoolingType". Its semanticld references a concept description that defines a value list (*DataSpecificationlec612360/valueList*) with two values BAB657 and BAB611.

Submodel Element (Property) Referable: idShort: CoolingType category: **PARAMETER** HasExtension: Kind (of model): kind: Instance Semantic ID: semanticld: (ConceptDescription) 0173-1#02-BAE122#006 Supplemental Semantic IDs: Qualifiable: HasDataSpecification (Reference): ConceptDescription Referable: idShort: CoolingType category: **PROPERTY** HasExtension: Identifiable: 0173-1#02-BAE122#006 id (Base64): MDE3My0xlzAyLUJBRTEyMiMwMDY= HasDataSpecification (records of embedded data specification): dataSpec.[0] / Reference: (GlobalReference) http://admin-shell.io/DataSpecificationTemplates/DataSpecificationIEC61360/3/0 dataSpec.[0]: dataSpec.[0] / Content: **Data Specification Content IEC61360:** preferredName: [en] Summary of various types of cooling, for use as search criteria that limit a selection dataType: STRING Pair 1: BAB657 value: **BAB657** (GlobalReference) 0173-1#07-BAB657#003 valueld: Pair 2: BAB611 **BAB611** value: valueld: (GlobalReference) 0173-1#07-BAB657#003 **Property** valueType: xs:string value: **BAB657** ValueID valueld: (ConceptDescription) 0173-1#07-BAB657#003

Figure 17 Example Property with Enumeration in AASX Package Explorer

Figure 18 shows the concept description for the value BAB657 that was used in the enumeration in Figure 17. Most attributes are not relevant (see Clause 8). However, it is mandatory to set the attribute *DataSpecificationlec61360/value*, the *preferredName* (open circuit, external cooling), and the data type (for enumeration, the data type is typically just STRING).

ConceptDescription

Referable:

idShort: BAB657 category: VALUE

HasExtension:

Identifiable:

id: 0173-1#07-BAB657#003

id (Base64): MDE3My0xlzA3LUJBQjY1NyMwMDM=

HasDataSpecification (records of embedded data specification):

dataSpec.[0] / Reference:

dataSpec.[0]: (GlobalReference) http://admin-shell.io/DataSpecificationTemplates/DataSpecificationIEC61360/3/0

dataSpec.[0] / Content:

Data Specification Content IEC61360:

preferredName: [en] open circuit, external cooling

dataType: STRING value: BAB657

Figure 18 Example Value Concept Description in AASX Package Explorer

Referencing (Part 1)

Besides the abstract class *HasSemantics*, the referencing concept explained in Part 1 is also relevant (type *Reference*Figure 19). In the case of the data specification template IEC61360, the only relevant key types are "GlobalReference" and "ConceptDescription". In case the concept description is a shadow copy of an existing data dictionary and uses the same ID, it is recommended to use the Global Reference for the *DataSpecificationlec61360/unitld* or *ValueReferencePair/valueld*. Otherwise, a model reference with *Key/type* equal to *ConceptDescription* is used.

The same applies to *HasSemantics/semanticId* and semantic IDs in *HasSemantics/supplementalSemanticIds*.

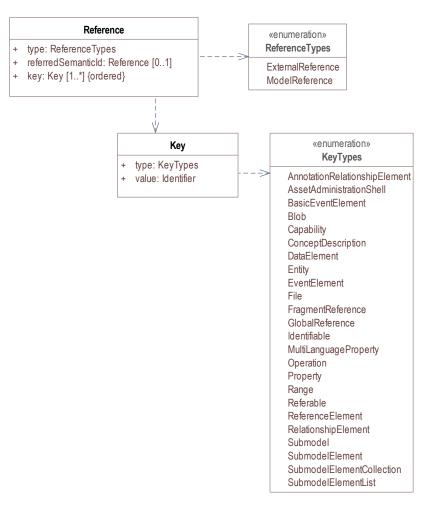


Figure 19 Metamodel of Reference (Part 1)

Annex B. Backus-Naur-Form

The Backus-Naur form (BNF) – a meta-syntax notation for context-free grammars – is used to define grammars. For more information see Wikipedia 13.

A BNF specification is a set of derivation rules, written as

```
<symbol> ::= __expression__
```

where:

- <symbol> is a nonterminal (variable) and the __expression__ consists of one or more sequences of
 either terminal or nonterminal symbols,
- ::= means that the symbol on the left must be replaced with the expression on the right,
- more sequences of symbols are separated by the vertical bar "|", indicating a choice, the whole being a possible substitution for the symbol on the left,
- symbols that never appear on a left side are terminals, while symbols that appear on a left side are non-terminals and are always enclosed between the pair of angle brackets <>,
- terminals are enclosed with quotation marks: "text". "" is an empty string,
- optional items are enclosed in square brackets: [<item-x>],
- items existing 0 or more times are enclosed in curly brackets are suffixed with an asterisk (*) such as <word> ::= <letter> {<letter>}*,
- Items existing 1 or more times are suffixed with an addition (plus) symbol, +, such as <word> ::= {<letter>}+,
- round brackets are used to explicitly to define the order of expansion to indicate precedence, example: (<symbol3>) <symbol3>,
- text without quotation marks is an informal explanation of what is expected; this text is cursive if grammar is non-recursive and vice versa.

Example:

```
<contact-address> ::= <name> "e-mail addresses:" <e-mail-Addresses>
<e-mail-Addresses> ::= {<e-mail-Address>}*
<e-mail-Address> ::= <local-part> "@" <domain>
<name> ::= characters
<local-part> ::= characters conformant to local-part in RFC 5322
<domain> ::= characters conformant to domain in RFC 5322

    Valid contact addresses:
    Hugo Me e-mail addresses: Hugo@example.com
    Hugo e-mail addresses: Hugo.Me@text.de

Invalid contact addresses:
    Hugo
    Hugo Hugo@ example.com
    Hugo@example.com
```

¹³ https://en.wikipedia.org/wiki/Backus%E2%80%93Naur_form

Annex C. Templates for UML Tables

General

The templates used for element specification are explained in this annex. For details for the semantics see Legend for UML Modelling.

For capitalization of titles, rules according to https://capitalizemytitle.com/ are used.

Template for Classes

Template for Classes:

Class:	<class name=""> [<<abstract>>] ["<<experimental>>"] ["<<deprecated>>"] ["<<template>>"]</template></deprecated></experimental></abstract></class>		
Explanation:	<explanatory text=""></explanatory>		
Inherits from:	{ <class name=""> ";" }+ "-"</class>		
Attribute	Explanation	Туре	Card.
<attribute association="" name="" or=""> ["<<ordered>>"] ["<<experimental>>"] ["<<deprecated>>"]</deprecated></experimental></ordered></attribute>	<explanatory text=""></explanatory>	<type></type>	<card></card>

The following stereotypes can be used:

- <abstract>>: Class cannot be instantiated but serves as superclass for inheriting classes
- <<Experimental>>: Class is experimental, i.e. usage is only recommended for experimental purposes because non backward compatible changes may occur in future versions
- <<Deprecated>>: Class is deprecated, i.e. it is recommended to not use the element any longer; it will be removed in a next major version of the model
- <<Template>>: Class is a template only, i.e. class is not instantiated but used for additional specification purposes (for details see parts 3 of document series)
- The following kinds of *Types* are distinguished:
- Primitive: Type is no object type (class) but a data type; it is just a value
- Class: Type is an object type (class); it is realized as composite aggregation (composition), and does not exist independent of its parent
- Type:
 - Class: Type is a class
 - ModelReference<{Referable}>: Type is a Reference with Reference/type=ModelReference and is called model reference; the {Referable} is to be substituted by any referable element (including Referable itself for the most generic case) the element that is referred to is denoted in the Key/type=<{Referable}> for the last Key in the model reference; for the graphical representation see Annex D, for more information on referencing see Annex A
 - <Primitive>: Type is a primitive data type, see Clause 10
 - < < Enumeration >: Type is an enumeration
- Card. is the cardinality (or multiplicity) defining the lower and upper bound of the number of
 instances of the member element. "*" denotes an arbitrary infinite number of elements of the
 corresponding Type. "0..1" means optional. "0..*" or "0..3" etc. means that the list may be either not
 available (null object) or empty.

Note: attributes having a default value are always considered to be optional; there is always a value for the attribute because the default value is used for initialization in this case.

Examples for valid model references

If class type equal to "ModelReference<Submodel>", the following reference would be a valid reference (using the text serialization as defined in Part 1:

(Submodel)https://example.com/aas/1/1/1234859590

If class type equal to "ModelReference<Referable>", the following references would be valid references (using the text serialization as defined in part 1:

(Submodel)https://example.com/aas/1/1/1234859590

(Submodel)https://example.com/aas/1/1/1234859590, (Property)temperature

(Submodel)https://example.com/aas/1/1/1234859590, (File)myDocument

This would be an invalid reference for "ModelReference<Referable>", instead type "Reference" shall be used:

(Submodel)https://example.com/aas/1/1/1234859590, (File)myDocument (FragmentReference)Hints

This would be an invalid reference for "ModelReference<Submodel>"

(Submodel)https://example.com/aas/1/1/1234859590, (Property)temperature

Template for Enumerations

Template for Enumerations:

Enumeration:	<enumeration name=""> ["<<experimental>>"] ["<<deprecated>>"]</deprecated></experimental></enumeration>
Explanation:	
Set of:	{ <enumeration> ";" }+ "-"</enumeration>
Literal	Explanation
<pre><enumvalue1>["<<experime ntal="">>"] ["<<deprecated>>"]</deprecated></experime></enumvalue1></pre>	<explanatory text=""> Value of enumeration</explanatory>
<enumvalue2> ["<<experimental>>"] ["<<deprecated>>"]</deprecated></experimental></enumvalue2>	<explanatory text=""> Value of enumeration, also included in one of the enumerations listed in "Set of:"</explanatory>

[&]quot;Set Of" lists enumerations that are contained in the enumeration. It is only relevant for validation, making sure that all elements relevant for the enumeration are considered.

Enumeration values use Camel Case notation and start with a small letter. However, there might be exceptions in case of very well-known enumeration values.

Template for Primitives

Template for Primitive:

Primitive	Explanation	Value Examples
<name of<br="">Primitive></name>	<explanatory text=""></explanatory>	Value examples

Handling of Constraints

Constraints are prefixed with **AASc-** followed by the number of the document in the Part 3 series (here "3a"), followed by a three-digit number. The "c" in "AASc-" was motivated by "Concept Description". The numbering of constraints is unique within the namespace AASc; a number of a constraint that was removed will not be used again.

If a constraint is mentioning the ID of the Template, then the same constraints shall also be valid for deprecated data specification template IDs.

Note: in the Annex listing the metamodel changes, constraints with prefix AASs- or AASc- are also listed. These are security or data specification constraints and are now part of the split document Legend for UML Modelling.

Annex D. Legend for UML Modelling

OMG UML General

This annex explains the UML elements used in this specification. For more information, please refer to the comprehensive literature available for UML. The formal specification can be found in [12].

Figure 20 shows a class with name "Class1" and an attribute with name "attr" of type *Class2*. Attributes are owned by the class. Some of these attributes may represents the end of binary associations, see also Figure 21. In this case, the instance of *Class2* is navigable via the instance of the owning class *Class1*. ¹⁴



Figure 20 Class

Figure 21 shows that *Class4* inherits all member elements from *Class3*. Or in other word, *Class3* is a generalization of *Class4*, *Class4* is a specialization of *Class3*. This means that each instance of *Class4* is also an instance of *Class3*. An instance of *Class4* has the attributes *attr1* and *attr2*, whereas instances of *Class3* only have the attribute *attr1*.

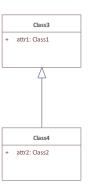


Figure 21 Inheritance/Generalization

Figure 22defines the required and allowed multiplicity/cardinality within an association between instances of *Class1* and *Class2*. In this example, an instance of *Class2* is always related to exactly one instance of *Class1*. An instance of *Class1* is either related to none, one, or more (unlimited, i.e. no constraint on the upper bound) instances of *Class2*. The relationship can change over time.

Multiplicity constraints can also be added to attributes and aggregations.

The notation of multiplicity is as follows:

<lower-bound>.. <upper-bound>

where <lower-bound> is a value specification of type Integer - i.e. 0, 1, 2, ... - and <upper-bound> is a value specification of type UnlimitedNatural. The star character (*) is used to denote an unlimited upper bound.

The default is 1 for lower-bound and upper-bound.

¹⁴ "Navigability notation was often used in the past according to an informal convention, whereby non-navigable ends were assumed to be owned by the Association whereas navigable ends were assumed to be owned by the Classifier at the opposite end. This convention is now deprecated. Aggregation type, navigability, and end ownership are separate concepts, each with their own explicit notation. Association ends owned by classes are always navigable, while those owned by associations may be navigable or not. [12]"




Figure 22 Multiplicity

A multiplicity element represents a collection of values. The default is a set, i.e. it is not ordered and the elements within the collection are unique and contain no duplicates. Figure 23 shows an ordered collection: the instances of *Class2* related to an instance of *Class1*. The stereotype <<ord>
 <-ordered>> is used to denote that the relationship is ordered.



Figure 23 Ordered Multiplicity

Figure 24 shows that the member ends of an association can be named as well, i.e. an instance of *Class1* can be in relationship "relation" to an instance of *Class2*. Vice versa, the instance of *Class2* is in relationship "reverseRelation" to the instance of *Class1*.



Figure 24 Association

Figure 25 shows a composition, also called a composite aggregation. A composition is a binary association, grouping a set of instances. The individuals in the set are typed as specified by *Class2*. The multiplicity of instances of *Class2* to *Class1* is always 1 (i.e. upper-bound and lower-bound have value "1"). One instance of *Class2* belongs to exactly one instance of *Class1*. There is no instance of *Class2* without a relationship to an instance of *Class1*. Figure 26 shows the composition using an association relationship with a filled diamond as composition adornment.



Figure 25 Composition (Composite Aggregation)

Figure 26 shows an aggregation. An aggregation is a binary association. In contrast to a composition, an instance of *Class2* can be shared by several instances of *Class1*. Figure 26 shows the shared aggregation using an association relationship with a hallow diamond as aggregation adornment.

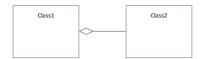


Figure 26 Aggregation

Figure 27 illustrates that the attribute notation can be used for an association end owned by a class. In this example, the attribute name is "attr" and the elements of this attribute are typed with *Class2*. The multiplicity, here "0..*", is added in square brackets. If the aggregation is ordered, it is added in curly brackets like in this example.



Figure 27 Navigable Attribute Notation for Associations

Figure 28 shows a class with three attributes with primitive types and default values. When a property with a default value is instantiated in the absence of a specific setting for the property, the default value is evaluated to provide the initial values of the property.



Figure 28 Default Value

Figure 29 shows that there is a dependency relationship between *Class1* and *Class2*. In this case, the dependency means that *Class1* depends on *Class2* because the type of attribute *attr* depends on the specification of class *Class2*. A dependency is depicted as dashed arrow between two model elements.

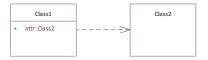


Figure 29 Dependency

Figure 30 shows an abstract class. It uses the stereotype <<abstract>>. There are no instances of abstract classes. They are typically used for specific member elements that are inherited by non-abstract classes.



Figure 30 Abstract Class

Figure 31 shows a package named "Package2". A package is a namespace for its members. In this example, the member belonging to *Package2* is class *Class2*.



Figure 31 Package

Figure 32 shows that all elements in *Package2* are imported into the namespace defined by *Package1*. This is a special dependency relationship between the two packages with stereotype <<import>>.



Figure 32 Imported Package

Figure 33 shows an enumeration with the name "Enumeration1". An enumeration is a data type with its values enumerated as literals. It contains two literal values, "a" and "b". It is a class with stereotype <<enumeration>>. The literals owned by the enumeration are ordered.



Figure 33 Enumeration¹⁵

Figure 34 shows the definition of the data type with the name "DataType1". A data type has instances that are identified only by their value. It is a class with stereotype <<dataType>>.



Figure 34 Data Type

Figure 35 shows a primitive data type with the name "int". Primitive data types are predefined data types, without any substructure. The primitive data types are defined outside UML.



Figure 35 Primitive Data Type

¹⁵ In Enterprise Architect, the single enumeration values also have a stereotype <<enum>> each.

Figure 36 shows how a note can be attached to an element, in this example to class "Class1".



Figure 36 Note

Figure 37 shows how a constraint is attached to an element, in this example to class "Class1".



Figure 37 Constraint

UML Naming Rules

The following rules are used for naming of classes, attributes etc.:

- all names use CamelCase; for exceptions see rules for Enumeration values,
- class names always start with a capital letter,
- attribute names always start with a small letter,
- primitive types start with a capital letter; exception: predefined types of XSD like string,
- enumerations start with a capital letter,
- names of member ends of an association start with a capital letter,
- all stereotypes specific to the Asset Administration Shell specification start with a capital letter, e.g. "<<Deprecated>>"; predefined stereotypes in UML start with a small letter, e.g. "<>" or "<<enumeration>>".

In UML, the convention is to name associations and aggregations in singular form. The multiplicity is to be taken into account to decide on whether there are none, a single, or several elements in the corresponding association or aggregation.

Note: a plural form of the name of attributes with cardinality >=1 may be needed in some serializations (e.g. in JSON). In this case, it is recommended to add an "s". In case of resulting incorrect English (e.g. isCaseOf → isCaseOfs), it must be decided whether or not to support such exceptions.

Notes to Graphical UML Representation

Specific graphical modelling rules, which are used in this specification but not included in this form, are explained below [12].

Figure 38 different graphical representations of a composition (composite aggregation). In Variant A, a relationship with a filled aggregation diamond is used. In Variant B, an attribute with the same semantics is defined. And in Variant C, the implicitly assumed default name of the attribute in Variant A is explicitly stated. This document uses notation B.

It is assumed that only the end member of the association is navigable per default, i.e. it is possible to navigate from an instance of *Class1* to the owned instance of *Class2* but not vice versa. If there is no name for the end member of the association given, it is assumed that the name is identical to the class name but starting with a small letter – compared to Variant C.

Class2 instance only exists if the parent object of type Class1 exists.




Figure 38 Graphical Representations of Composite Aggregation/Composition

Figure 39 shows different representations of a shared aggregation: a *Class2* instance can exist independently of a *Class1* instance; it only references the instances of *Class2*. Now an attribute with the same semantics is defined In Variant B. The reference is denoted by a star added after the type of the attribute.

It is assumed that only the end member of the aggregation association is navigable per default, i.e. it is possible to navigate from an instance of *Class1* to the owned instance of *Class2* but not vice versa. Otherwise, variant B would not be identical to Variant A.

A specialty in Figure 39 is that the aggregated instances are referables in the sense of the Asset Administration Shell metamodel (i.e. they inherit from the predefined abstract class "Referable"). This is why Variant B is identical to Variant A. This would not be the case for non-referable elements in the metamodel. The structure of a reference to a model element of the Asset Administration Shell is explicitly defined. A model reference consists of an ordered list of keys. The last key in the key chain shall reference an instance of type Class2 (i.e. Reference/type equal to "Class2").

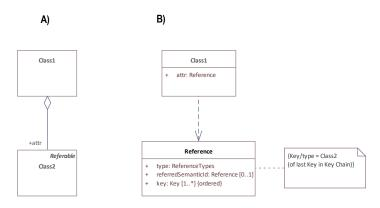


Figure 39 Graphical Representation of Shared Aggregation

Figure 40 show different graphical representations of generalization. Variant A is the classical graphical representation as defined in [12]. Variant B is a short form, if *Class1* is not on the same diagram. The name of the class that *Class3* is inheriting from is depicted in the upper right corner.

Variant C not only shows which class Class3 instances are inheriting from, but also what they are inheriting. This is depicted by the class name it is inheriting from, followed by "::" and then the list of all inherited elements – here attribute *class2*. Typically, the inherited elements are not shown.

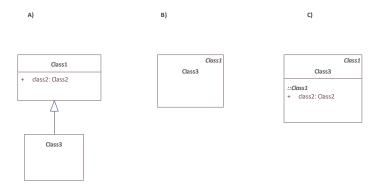


Figure 40 Graphical Representation of Generalization/Inheritance

Figure 41 depicts different graphical notations for enumerations in combination with inheritance. In Variant A, "Enumeration1" additionally contains the literals as defined by "Enumeration2".

Note: the direction of inheritance is opposite to the one for class inheritance. This can be seen in Variant C that defines the same enumerations but without inheritance. In Variant B, another graphical notation visualizes which literals are inherited by which enumeration. Since the literals within an enumeration are ordered, the order of classes it is inheriting from is important.

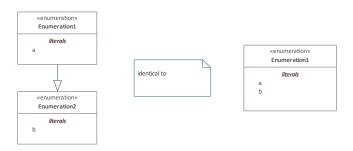


Figure 41 Graphical Representation for Enumeration with Inheritance

Figure 42 shows an experimental class, marked by the stereotype "Experimental".

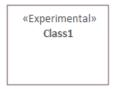


Figure 42 Graphical Representation for Experimental Classes

Figure 43 depicts a deprecated class, which is marked by the stereotype "Deprecated".



Figure 43 Graphical Representation for Deprecated Elements

Figure 44 shows a class representing a template. It is marked by the stereotype "Template".

«Template» Class1

Figure 44 Graphical Representation of a Template Class

Annex E. Metamodel Changes

General

This Annex lists the changes from version to version of the metamodel together with major changes in the overall document. Non-backward compatible changes (nc) are marked as such.

nc="x" means not backward compatible, if no value is added in the table, the change is backward compatible.

nc="(x)" means that the change made was implicitly contained or stated in the document before and is now being formalized. Therefore, the change is considered to be backward compatible.

Changes for the data specification templates of the metamodel are listed in separate tables each.

Each subclause consists of three parts:

- 1. changes w.r.t. previous version,
- 2. new elements in metamodel w.r..t previous version,
- 3. new, changed, or removed Constraints w.r.t previous version.

Note: before V3.0RC03, the security metamodel was also part of this document. Therefore, security metamodel changes were also listed using the three subclauses as described above.

Changes V3.0.2 vs. V3.0.1

Bugfixes:

- all constraints corrected that had "3/0" instead of just "3" in the template ID
 + added note in Annex "Handling of Constraints": If a constraint is mentioning the id of the Template, then the same constraints shall also be valid for deprecated data specification template IDs.
- change numbering of constraints that do not yet had "-3a" in their name

Nc	V3.0.2 vs. V3.0.1	New, Update, Removed, Reformulated, Renamed	Comment
	<u>AASc-</u> <u>002</u>	Renamed	renamed to AASc-3a-002
	AASc- 3a-003	Update	Change http to https Constraint AASc-3a-003: For a ConceptDescription referenced via ValueList/valueId and using data specification template IEC61360 (https://admin-
			shell.io/DataSpecificationTemplates/DataSpecificationIec61360/3), DataSpecificationIec61360/value shall be set.
	AASc- 3a-004	Update	Change http to https Constraint AASc-3a-004: For a ConceptDescription with category PROPERTY or VALUE using data specification template IEC61360 (https://admin-shell.io/DataSpecificationTemplates/DataSpecificationIec61360/3),

Nc	V3.0.2 vs. V3.0.1	New, Update, Removed, Reformulated, Renamed	Comment
			DataSpecificationlec61360/dataType is mandatory and shall be one of DATE, STRING, STRING_TRANSLATABLE, INTEGER_MEASURE, INTEGER_COUNT, INTEGER_CURRENCY, REAL_MEASURE, REAL_COUNT, REAL_CURRENCY, BOOLEAN, RATIONAL, RATIONAL_MEASURE, TIME, TIMESTAMP.
	AASc- 3a-005	Update	Change http to https <u>Constraint AASc-3a-005:</u> For a <i>ConceptDescription</i> with <i>category</i> REFERENCE using data specification template IEC61360 (https://admin-shell.io/DataSpecificationTemplates/DataSpecificationlec61360/3), <i>DataSpecificationlec61360/dataType</i> shall be one of <i>STRING</i> , <i>IRI</i> , <i>IRDI</i> .
	AASc- 3a-006	Update	Change http to https <u>Constraint AASc-3a-006</u> : For a <i>ConceptDescription</i> with <i>category</i> DOCUMENT using data specification template IEC61360 (https://admin-shell.io/DataSpecificationTemplates/DataSpecificationlec61360/3), <i>DataSpecificationlec61360/dataType</i> shall be one of <i>FILE</i> , <i>BLOB</i> , <i>HTML</i> .
	AASc- 3a-007	Update	Change http to https <u>Constraint AASc-3a-007:</u> For a <i>ConceptDescription</i> with <i>category</i> QUALIFIER_TYPE using data specification template IEC61360 (https://admin-shell.io/DataSpecificationTemplates/DataSpecificationlec61360/3), <i>DataSpecificationlec61360/dataType</i> is mandatory and shall be defined.
	AASc- 3a-008	Update	Change http to https Constraint AASc-3a-008: For a ConceptDescription using data specification template IEC61360 (https://admin-shell.io/DataSpecificationTemplates/DataSpecificationlec61360/3), DataSpecificationlec61360/definition is mandatory and shall be defined at least in English. Exception: the concept description describes a value, i.e. DataSpecificationlec61360/value is defined.
	AASc- 009	Renamed	renamed to AASc-3a-009
	AASc- 010	Renamed	renamed to AASc-3a-010
	AASc- 3a-050	Update	Change http to https + External instead of global reference Constraint AASc-3a-050: If the DataSpecificationContent DataSpecificationlec61360 is used for an element, the value of HasDataSpecification/dataSpecification shall contain the external reference to the IRI of the corresponding data specification template https://adminshell.io/DataSpecificationTemplates/DataSpecificationlec61360/3.

Changes V3.0.1 vs. V3.0

Bugfixes:

- also support deprecated data specification template IDs (#4, #2)
 - http://admin-shell.io/DataSpecificationTemplates/DataSpecificationlec61360/3/0
 - http://admin-shell.io/DataSpecificationTemplates/DataSpecificationIEC61360/3/0
 - o https://admin-shell.io/DataSpecificationTemplates/DataSpecificationIEC61360/3/0
- For backward compatibility of future versions of this specification the ID of data specification template and value of attribute "id" of DataSpecification are now distinguished: Therefore https://admin-shell.io/DataSpecificationTemplates/DataSpecificationlec61360/3/0 is also deprecated and https://admin-shell.io/DataSpecificationTemplates/DataSpecificationlec61360/3 shall be used instead
- corrected examples for qualifier of namespace IEC (min instead of Min for enumeration LevelType)
- Removed sentence stating that the data specification template ID is conformant to the rules for semantic IDs for data specifications as defined in Part 1 of the document series [AAS-Part1]): this is not the case but the ID will not be changed
- (Editorial) Constraint AASc-3a-050: external reference instead of global reference
- (Editorial) Notes "Note: it is recommended to use a global reference." were updated to "Note: it is recommended to use an external reference." (#5)

Nc	V3.0.1 vs. V3.0	New, Update, Removed, Reformulated	Comment
	<u>AASc-</u> <u>3a-003</u>	Update	Change http to https
			Constraint AASc-3a-003: For a ConceptDescription referenced via ValueList/valueId and using data specification template IEC61360 (https://admin-shell.io/DataSpecificationTemplates/DataSpecificationlec61360/3/0), DataSpecificationlec61360/value shall be set.
	AASc- 3a-004	Update	Change http to https Constraint AASc-3a-004: For a ConceptDescription with category PROPERTY or VALUE using data specification template IEC61360 (https://admin-shell.io/DataSpecificationTemplates/DataSpecificationlec61360/3/0), DataSpecificationlec61360/dataType is mandatory and shall be one of DATE, STRING, STRING_TRANSLATABLE, INTEGER_MEASURE, INTEGER_COUNT, INTEGER_CURRENCY, REAL_MEASURE, REAL_COUNT, REAL_CURRENCY, BOOLEAN, RATIONAL, RATIONAL_MEASURE, TIME, TIMESTAMP.
	AASc- 3a-005	Update	Change http to https <u>Constraint AASc-3a-005:</u> For a <i>ConceptDescription</i> with <i>category</i> REFERENCE using data specification template IEC61360 (https://adminshell.io/DataSpecificationTemplates/DataSpecificationlec61360/3/0), <i>DataSpecificationlec61360/dataType</i> shall be one of <i>STRING</i> , <i>IRI</i> , <i>IRDI</i> .
	<u>AASc-</u> <u>3a-006</u>	Update	Change http to https <u>Constraint AASc-3a-006</u> : For a <i>ConceptDescription</i> with <i>category</i> DOCUMENT using data specification template IEC61360 (https://admin-

Nc	V3.0.1 vs. V3.0	New, Update, Removed, Reformulated	Comment
			shell.io/DataSpecificationTemplates/DataSpecificationIec61360/3/0), DataSpecificationIec61360/dataType shall be one of FILE, BLOB, HTML.
	AASc- 3a-007	Update	Change http to https Constraint AASc-3a-007: For a ConceptDescription with category QUALIFIER_TYPE using data specification template IEC61360 (https://admin-shell.io/DataSpecificationTemplates/DataSpecificationIec61360/3/0), DataSpecificationIec61360/dataType is mandatory and shall be defined.
	AASc- 3a-008	Update	Constraint AASc-3a-008: For a ConceptDescription using data specification template IEC61360 (https://admin-shell.io/DataSpecificationTemplates/DataSpecificationlec61360/3/0), DataSpecificationlec61360/definition is mandatory and shall be defined at least in English. Exception: the concept description describes a value, i.e. DataSpecificationlec61360/value is defined.
	AASc- 3a-050	Update	Change http to https + External instead of global reference Constraint AASc-3a-050: If the DataSpecificationContent DataSpecificationlec61360 is used for an element, the value of HasDataSpecification/dataSpecification shall contain the external reference to the IRI of the corresponding data specification template https://admin-shell.io/DataSpecificationTemplates/DataSpecificationlec61360/3/0.

Changes V3.0 vs. Part 1 V2.0.1

Major Changes:

- CHANGE: was part of part 1 in former versions of the document series until V3.0RC02
- CHANGE: string types replaced by explicit types with length restrictions, etc.
- CHANGE: id of data specification IEC62360 changed (camel case)
- NEW: additional IEC 61360 data types: IRI, IRDI, HTML, FILE, BLOB
- EDITORIAL: mapping to IEC 61360 notes added
- NEW: new terms added to Clause "Terms, Definitions and Abbreviations" (maximum value, minimum value, nominal value, non-quantitative property, quantitative property)
- NEW: Clause "Normative References" in Preamble
- NEW: SpecificAssetId added to table with categories of concept descriptions
- NEW: constraints added for applying categories to concept descriptions
- UPDATE: data mappings IEC 61360 to xsd data types as used in part 1
- CHANGE: no IEC 61360 data type RATIONAL_* allowed any longer for RANGE; instead, INTEGER_* is used
- CHANGE: all IEC 61360 data types allowed for Property, except STRING_TRANSLATABLE, IRI, IRDI, HTML, FILE, BLOB (before only STRING_TRANSLATABLE was excluded)
- CHANGE: LevelType changed from Enumeration to Class, Table added
- CHANGE: Names containing IEC renamed to camel case using lec, e.g. DataSpecificationIEC61360

nc	V3.0 vs. Part 1 V2.0.1	Comment
Х	DataSpecificationIEC61360	Renamed to DataSpecificationlec61360
	DataSpecificationContent	Stereotype < <template>> added</template>
		Renamed to DataTypelec61360
X	DataTypeIEC61360	Some new values added: BLOB, FILE, HTML, IRDI; URL renamed to IRI
Х	DataSpecificationlec61360/valueId	Removed, the valueld is identical to the ID of the concept description
Х	LevelType	Changed from enumeration to complex data type with four Boolean attributes because more than one value can be selected
x	ValueList/valueReferencePairs	Bugfix, was ValueList/valueReferencePairTypes before
х	ValueReferencePair/value	Type changed from ValueDataType to string

Table 7 Changes

nc	V3.0 vs. Part 1 V2.0.1 New Elements	Comment
x	DataTypelec61360	Renamed, before: DataTypeIEC61360 Values remain, some new values added, see separate entries
	DataTypelec61360/BLOB	New value, compared to DataTypeIEC61360

nc	V3.0 vs. Part 1 V2.0.1 New Elements	Comment
	DataTypelec61360/FILE	New value, compared to DataTypelEC61360
	DataTypelec61360/HTML	New value, compared to DataTypelEC61360
	DataTypelec61360/IRDI	New value, compared to DataTypelEC61360
Х	DataTypelec61360/IRI	Renamed, before URL in DataTypelEC61360
х	DataSpecificationlec61360	Renamed, before: DataSpecificationIEC61360 Some attribute types changed, see separate entries
х	DataSpecificationlec61360/definition	Type changed from LangStringSet to DefinitionTypelec61360 compared to DataSpecificationIEC61360/definition
X	DataSpecificationlec61360/levelType	Type changed from enumeration to complex type (name stayed LevelType) compared to DataSpecificationIEC61360/levelType
х	DataSpecificationlec61360/preferredName	Type changed from LangStringSet to PreferredNameTypelec61360 with limited max. length compared to DataSpecificationIEC61360/preferredName
Х	DataSpecificationlec61360/shortName	Type changed from LangStringSet to ShortNameTypelec61360 with limited max. length compared to DataSpecificationIEC61360/shortName
Х	DataSpecificationlec61360/value	Type changed from ValueDataType to ValueTypelec61360
Х	DataSpecificationlec61360/valueFormat	Type changed from string to ValueFormatTypelec61360 compared to DataSpecificationIEC61360/valueFormat
	ValueTypelec61360	New type for values

Table 8 New Elements in Metamodel

Nc	V3.0 vs. Part 1 V2.0.1	New, Update, Removed, Reformulated	Comment
	AASc-3a- 002	New	Updated version of AASd-076, renamed to AASc-3a-002 because applicable to data specification IEC61360 Constraint AASc-3a-002: DataSpecificationlec61360/preferredName shall be provided at least in English.
(x)	AASc-3a- 003	New	Constraint AASc-3a-003: For a ConceptDescription referenced via ValueList/valueId and using data specification template IEC61360 (http://admin-shell.io/DataSpecificationTemplates/DataSpecificationIec61360/3/0), DataSpecificationIec61360/value shall be set.
(x)	AASc-3a- 004	New	Constraint AASc-004: For a ConceptDescription with category PROPERTY or VALUE using data specification template IEC61360 (http://admin-

Nc	V3.0 vs. Part 1 V2.0.1	New, Update, Removed, Reformulated	Comment
			shell.io/DataSpecificationTemplates/DataSpecificationlec61360/3/0), DataSpecificationlec61360/dataType is mandatory and shall be defined.
(x)	AASc-3a- 005	New	Constraint AASc-005: For a ConceptDescription with category REFERENCE using data specification template IEC61360 (http://adminshell.io/DataSpecificationTemplates/DataSpecificationIec61360/3/0), DataSpecificationIec61360/dataType is STRING by default.
(x)	AASc-3a- 006	New	Constraint AASc-006: For a ConceptDescription with category DOCUMENT using data specification template IEC61360 (http://adminshell.io/DataSpecificationTemplates/DataSpecificationIec61360/3/0), DataSpecificationIec61360/dataType shall be one of the following values: STRING or URL.
(x)	AASc-3a- 007	New	Constraint AASc-007: For a ConceptDescription with category QUALIFIER_TYPE using data specification template IEC61360 (http://admin-shell.io/DataSpecificationTemplates/DataSpecificationlec61360/3/0), DataSpecificationlec61360/dataType is mandatory and shall be defined.
(x)	AASc-3a- 008	New	Constraint AASc-3a-008: For a ConceptDescription using data specification template IEC61360 (http://admin-shell.io/DataSpecificationTemplates/DataSpecificationlec61360/3/0), DataSpecificationlec61360/definition is mandatory and shall be defined at least in English. Exception: the concept description describes a value, i.e. DataSpecificationlec61360/value is defined.
(x)	AASc-3a- 009	New	Constraint AASc-009: If DataSpecificationlec61360/dataType is one of INTEGER_MEASURE, REAL_MEASURE, RATIONAL_MEASURE, INTEGER_CURRENCY, REAL_CURRENCY, then DataSpecificationlec61360/unit or DataSpecificationlec61360/unitld shall be defined.
(x)	AASc-3a- 010	New	Constraint AASc-010: If DataSpecificationlec61360/value is not empty, DataSpecificationlec61360/valueList shall be empty, and vice versa
	AASc-3a- 050	New	Constraint AASc-050: If the DataSpecificationContent DataSpecificationlec61360 is used for an element, the value of HasDataSpecification/dataSpecification shall contain the global reference to the IRI of the corresponding data specification template https://admin- shell.io/DataSpecificationTemplates/DataSpecificationlec61360/3/0

Table 9 New, Changed or Removed Constraints

Changes V3.0 vs. Part 1 V3.0RC02

Major Changes:

- CHANGE: was part of Part 1 in former versions of the document series until V3.0RC02
- CHANGE: string types replaced by explicit types with length restrictions, etc.
- CHANGE: id of data specification IEC62360 changed (camel case)
- EDITORIAL: mapping to IEC 61360 notes added
- NEW: new terms added to Clause "Terms, Definitions and Abbreviations" (maximum value, minimum value, nominal value, non-quantitative property, quantitative property)
- NEW: Clause "Normative References" in Preamble

- NEW: SpecificAssetId added to table with categories of concept descriptions
- UPDATE: data mappings IEC 61360 to xsd data types as used in part 1
- CHANGE: no IEC 61360 data type RATIONAL_* allowed any longer for RANGE

Bugfixes:

- LevelType changed from Enumeration to Class, Table added
- IEC 61360 Data Specification Template for Properties and Ranges: footnote corrected, data types like Iso29002Irdi and Icid are subsumed in IRDI, no camel case writing but capital letters and underscore
- · Renaming constraints relevant for concept descriptions from AASd- to AASc-

nc	V3.0 vs. Part 1 V3.0RC02	Comment
Х	DataSpecificationIEC61360	Renamed to DataSpecificationlec61360
Х	DataTypelEC61360	Renamed to DataTypelec61360
х	ValueReferencePair/value	Type changed from string to ShortNameTypelec61360 with limited max. length

Table 10 Changes

V3.0RC01 vs. Part 1 V3.0RC02 New Elements	Comment
Data Specification lens 1360	Renamed, before:
Data Specification records	DataSpecificationIEC61360
	Type changed from MultiLanguageSet to
DataSpecificationlec61360/definition	DefinitionTypelec61360 compared to
	DataSpecificationIEC61360/definition
DataSpecificationlec61360/levelType	Type changed from enumeration to
	complex type (name stayed LevelType)
	compared to
	DataSpecificationIEC61360/levelType
	Type changed from MultiLanguageSet to
Data Specification lec61360/preferred Name	PreferredNameTypelec61360 with limited
DataSpecificationieco 1300/preferredivante	max. length compared to
	DataSpecificationIEC61360/preferredName
DataSpecificationlec61360/shortName	DataSpecificationIEC61360/shortName
Data Spacification loc61360/value	Type changed from ValueDataType to
DataSpecification recordon/value	ValueTypelec61360
	Type changed from string to
DataSpecificationIec61360/valueFormat	ValueFormatTypelec61360 compared to
	DataSpecificationIEC61360/valueFormat
DataTypelec61360	Renamed, before: DataTypelEC61360
LevelType	Changed from enumeration to complex
	data type with four Boolean attributes
	because more than one value can be
	selected
	DataSpecificationlec61360/ DataSpecificationlec61360/definition DataSpecificationlec61360/levelType DataSpecificationlec61360/preferredName DataSpecificationlec61360/shortName DataSpecificationlec61360/value DataSpecificationlec61360/value DataTypelec61360

Table 11 New Elements in Metamodel

Nc	V3.0 vs. Part 1 V3.0RC02	New, Update, Removed, Reformulated	Comment
	AASd-050	Removed	Renamed from AASd-050 to AASc-3a-050, see new AASc-3a-050 + update renamed elements
	AASc-002	Removed	Renamed from AASc-002 to AASc-3a-002 + update renamed elements
	AASc-003	Removed	Renamed from AASc-003 to AASc-3a-003 + update renamed elements
	AASc-004	Removed	Renamed from AASc-004 to AASc-3a-004 + update renamed elements
	AASc-005	Removed	Renamed from AASc-005 to AASc-3a-005 + update renamed elements
	AASc-006	Removed	Renamed from AASc-006 to AASc-3a-006 + update renamed elements
	AASc-007	Removed	Renamed from AASc-007 to AASc-3a-007 + update renamed elements
	AASc-008	Removed	Renamed from AASc-008 to AASc-3a-008 + update renamed elements
	AASc-009	Removed	Renamed from AASc-009 to AASc-3a-009 + update renamed elements
	AASc-010	Removed	Renamed from AASc-010 to AASc-3a-010 + update renamed elements
	AASc-3a- 002	New	Renamed from AASc-002 to AASc-3a-002 + update renamed elements
	AASc-3a- 003	New	Renamed from AASc-003 to AASc-3a-003 and changed to no longer contain category Constraint AASc-3a-003: For a <i>ConceptDescription</i> referenced via <i>ValueList/valueId</i> and using data specification template IEC61360
		N.	(http://admin-shell.io/DataSpecificationTemplates/DataSpecificationIec61360/3/0), DataSpecificationIEC61360/value shall be set.
	AASc-004	New	Renamed from AASc-004 to AASc-3a-004, + update renamed elements + editorial changes
	AASc-005	New	Renamed from AASc-005 to AASc-3a-005, + update renamed elements + editorial changes
	AASc-006	New	Renamed from AASc-006 to AASc-3a-006, + update renamed elements + editorial changes
	AASc-007	New	Renamed from AASc-007 to AASc-3a-007, + update renamed elements + editorial changes
	AASc-3a- 008	New	Renamed from AASc-008 to AASc-3a-008 and changed to no longer contain category
			Constraint AASc-3a-008: For a ConceptDescription using data specification template IEC61360 (http://admin-shell.io/DataSpecificationTemplates/DataSpecificationIec61360/3/0), DataSpecificationIec61360/definition is mandatory and shall be defined at least in English. Exception: the concept description describes a value, i.e. DataSpecificationIec61360/value is defined.
	AASc-009	New	Renamed from AASc-009 to AASc-3a-009, + update renamed elements + editorial changes
	AASc-010	New	Renamed from AASc-010 to AASc-3a-010, + update renamed elements + editorial changes

Nc	V3.0 vs. Part 1 V3.0RC02	New, Update, Removed, Reformulated	Comment
	AASc-3a- 050	New	Renamed from AASd-050 to AASc-3a-050 + update renamed elements + version updated <u>Constraint AASc-3a-050</u> : If the <i>DataSpecificationContent DataSpecificationlec61360</i> is used for an element, the value of <i>HasDataSpecification/dataSpecification</i> shall contain the global reference to the IRI of the corresponding data specification template https://admin-shell.io/DataSpecificationTemplates/DataSpecificationlec61360/3/0

Table 12 New, Changed or Removed Constraints

Annex F. Bibliography

- [1] "Recommendations for implementing the strategic initiative INDUSTRIE 4.0", acatech, April 2013. [Online]. Available: https://www.acatech.de/Publikation/recommendations-for-implementing-the-strategic-initiative-industrie-4-0-final-report-of-the-industrie-4-0-working-group/
- [2] "Implementation Strategy Industrie 4.0: Report on the results of the Industrie 4.0 Platform"; BITKOM e.V. / VDMA e.V., /ZVEI e.V., April 2015. [Online]. Available: <a href="https://www.bitkom.org/noindex/Publikationen/2016/Sonstiges/Implementation-Strategy-Industrie-40/2016-01-Implementation-Strategy-Implement
- [3] DIN SPEC 91345:2016-04 "Referenzarchitekturmodell Industrie 4.0 (RAMI4.0) / Reference Architecture Model Industrie 4.0 (RAMI4.0) / Modèle de reference de l'architecture de l'industrie 4.0 (RAMI4.0)", ICS 03.100.01; 25.040.01; 35.240.50, April 2016. [Online]. Available: https://www.beuth.de/en/technical-rule/din-spec-91345-en/250940128
- [4] "Structure of the Administration Shell, continuation of the development of the reference model for the Industrie 4.0 component", Plattform Industrie 4.0, Working Paper, April 2016. [Online]. Available: https://www.plattform-i40.de/PI40/Redaktion/EN/Downloads/Publikation/structure-of-the-administration-shell.html
- [5] "Definition of terms relating to Industrie 4.0", Fraunhofer IOSB and VDI/VDE-GMA Fachausschuss 7.21. Accessed: 2020-11-14. [Online]. Available: http://i40.iosb.fraunhofer.de/ search?patterns=FA7.21%20Begriffe
- [6 DIN SPEC 92000:2019-09 "Data Exchange on the Base of Property Value Statements (PVSX)", 2019 September.
- [7] "Verwaltungsschale in der Praxis. Wie definiere ich Teilmodelle, beispielhafte Teilmodelle und Interaktion zwischen Verwaltungsschalen (in German)", Version 1.0, April 2019, Plattform Industrie 4.0 in Kooperation mit VDI/VDE-GMA Fachausschuss 7.20, Federal Ministry for Economic Affairs and Energy (BMWi). Available: https://www.plattform-idu.de/PI40/Redaktion/DE/Downloads/Publikation/2019-verwaltungsschale-in-der-praxis.html
- [8] "The Structure of the Administration Shell: TRILATERAL PERSPECTIVES from France, Italy and Germany", March 2018, [Online]. Available: https://www.plattform-i40.de/I40/Redaktion/EN/Downloads/Publikation/hm-2018-trilaterale-coop.html
- [9] "Industrial automation systems and integration Exchange of characteristic data Part 10: Characteristic data exchange format", Technical Specification ISO/TS 29002-10:2009(E), 2009
- [10] "Smart Manufacturing Reference Architecture Model Industry 4.0 (RAMI4.0)", IEC PAS 63088, International Electrotechnical Commission (IEC), 2017

[11]	ISO/TS 29002-10:2009(E) "Industrial automation systems and integration — Exchange of characteristic data — Part 10: Characteristic data exchange format", First edition 2009-12-01
[12]	"OMG Unified Modelling Language (OMG UML)". Formal/2017-12-05. Version 2.5.1. December 2018. [Online] Available: https/www.omg.org/spec/UML/
[13]	T. Preston-Werner "Semantic Versioning". Version 2.0.0. Accessed: 2020-11-13. [Online] Available: https://semver.org/spec/v2.0.0.html
[14]	"Details of the Asset Administration Shell – Interoperability at Runtime – Exchanging Information via Application Programming Interfaces". Part 2. See [22].
[15]	"Asset Administration Shell. Reading Guide". Plattform Industrie 4.0 in cooperation with IDTA. November 2020. See [22].
[16]	Top Level Project "Eclipse Digital Twin" Available: https://projects.eclipse.org/projects/dt
[17]	OPC 30270: OPC UA for Asset Administrastion Shell (AAS). 2021-06-04. [Online]. Available: https://reference.opcfoundation.org/v104/I4AAS/v100/docs/
[18]	OPC Unified Architecture Specification. Part 5 Information Model. [Online]. Available: https://opcfoundation.org/developer-tools/specifications-unified-architecture
[19]	OPC UA Information Models. [Online]. Available: https://opcfoundation.org/developer-tools/specifications-opc-ua-information-models
[20]	IEC 63278-1 "Asset Administration Shell for industrial applications – Part 1: Asset Administration Shell structure". 95/925/CDV
[21]	"Registered AAS Submodel Templates". Industrial Digital Twin Association. Available: https://industrialdigitaltwin.org/en/content-hub/submodels
[22]	"Asset Administration Shell Specifications – Quicklinks to Different Versions & Reading Guide". [Online]. Available: https://www.plattform-i40.de/IP/Redaktion/EN/Standardartikel/specification-administrationshell.html
[23]	(German) "I4.0-Sprache. Vokabular, Nachrichtenstruktur und semantische Interaktionsprotokolle der I4.0-Sprache", Discussion Paper. Plattform Industrie 4.0 [Online] Available: https://www.plattform-i40.de/IP/Redaktion/DE/Downloads/Publikation/hm-2018-sprache.html
[24]	"How to create a submodel template specification". Dec. 2022. Industrial Digital Twin Association Available: https://industrialdigitaltwin.org/wp-content/uploads/2022/12/I40-IDTA-WS-Process-How-to-write-a-SMT-FINAL-pdf

- [25] "AAS Repository. Repository for Information and Code for the Asset Administration Shell". https://github.com/admin-shell-io
- [26] F. Manola, E. Miller "RDF 1.1 Primer" W3C Recommendation, 2014, [Online]. Available: https://www.w3.org/TR/rdf11-primer/
- [27] Modelling the Semantics of Data of an Asset Administration Shell with Elements of ECLASS. June 2021. [Online]. Available: https://www.plattform-i40.de/IP/Redaktion/DE/Downloads/Publikation/Whitepaper_Plattform-Eclass.pdf

www.industrialdigitaltwin.org